
#### **Republic of Kenya National Opinion Poll**

#### November 2006 International Republican Institute Strategic Public Relations and Research



The International Republican Institute





## INFORMATION ABOUT THE SURVEY

- This nationwide opinion survey was conducted from November 3-6, 2006.
- 3,008 Kenyan citizens aged 18 and above were interviewed face-to-face on a household basis.
- The margin of error does not exceed +/- 1.79 percent.
- The survey was carried out on behalf of the International Republican Institute (IRI).
- The study was designed, coordinated and analyzed by Strategic Public Relations and Research (SPRR), in consultation with IRI's Nairobi office. All fieldwork was carried out by SPRR.
- For more detailed methodology, please contact Peter Oriare, Strategic Public Relations and Research, (Tel: 254-20-601005; email: spr@africaonline.co.ke)


### **Respondents' Demographic Information**

Number of responde	ents: 3,008	Monthly Income	
•		Less than Kshs 5,000	31.3%
<u>Sex</u>		5,001-10,000	26.8%
Male	50.7%	10,001-20,000	15.2%
Female	49.3%	20,001-30,000	5.9%
		30,001-40,000	2.6%
Age Group		40,001-50,000	2.3%
18-25	32.5%	50,001-150,000	1.5%
26-35	25.7%	More than 150,000	0.2%
36-45	19.5%	Don't Know	4.4%
46-55	13.7%	Refused to Answer	5.0%
56+	8.2%	No Response	5.0%
Don't Know	0.3%		
		Location	
Education Level		Urban	41.4%
No formal education	4.5%	Rural	58.6%
Primary	24.5%		
Secondary	36.1%		
Tertiary	24.5%		
University	7.7%		
Post Graduate	2.1%		

### **Respondents' Demographic Information**

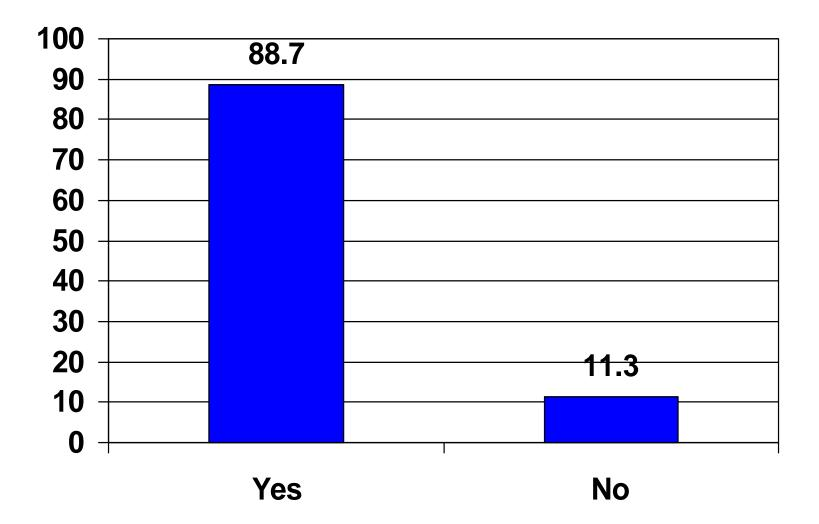
Employment Status	
Full time formal employment	19.1%
Full time informal employment	20.8%
Part time formal employment	4.3%
Part time informal employment	16.3%
Unemployed	25.9%
Student	6.9%
Retired	3.9%
No Response	0.8%
<u>Religion</u>	
Catholic	34.4%
Protestant	53.7%
Traditionalist	1.5%
Muslim	8.3%
Hindu	0.3%
Others	0.8%
No Response	0.8%
Don't Know	0.2%

Occupation	
Administration	1.2%
Artisan	7.4%
Business	16.9%
Catering	1.0%
Civic Leader	0.4%
Civil Servant	1.0%
Clergy	3.1%
Farmer	15.8%
Househelp	1.0%
Housewife	3.6%
Medical	1.7%
Professional	8.2%
Retired	1.2%
Skilled Labourer	3.9%
Student	5.7%
Teacher	8.3%
Unemployed	10.3%
Unskilled Laborer	4.1%
Don't Know	1.2%
No Response	3.9%



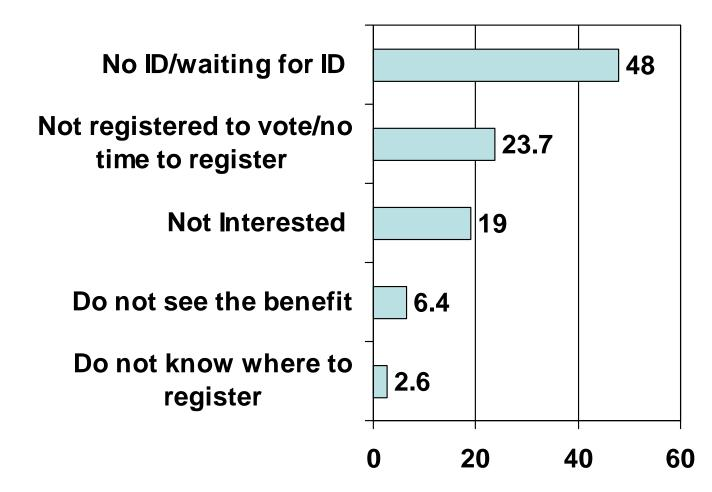
#### **VOTING STATUS OF RESPONDENTS**

#### **Are You A Registered Voter?**

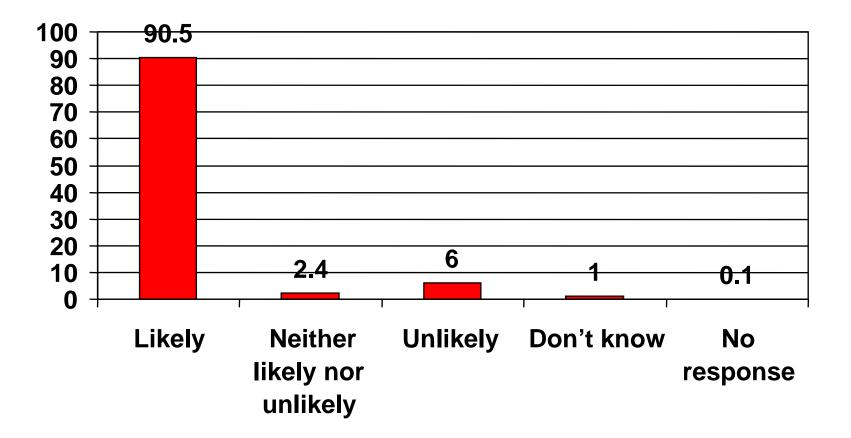


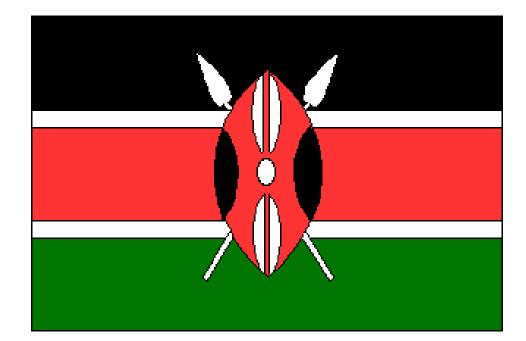
## (Asked of those who said they were not registered to vote) Why not?

N = 341



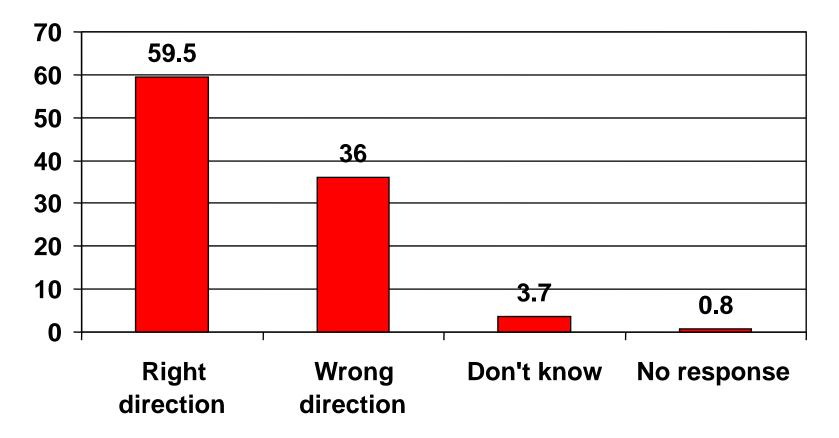
## Are you likely or unlikely to vote in the 2007 general election?



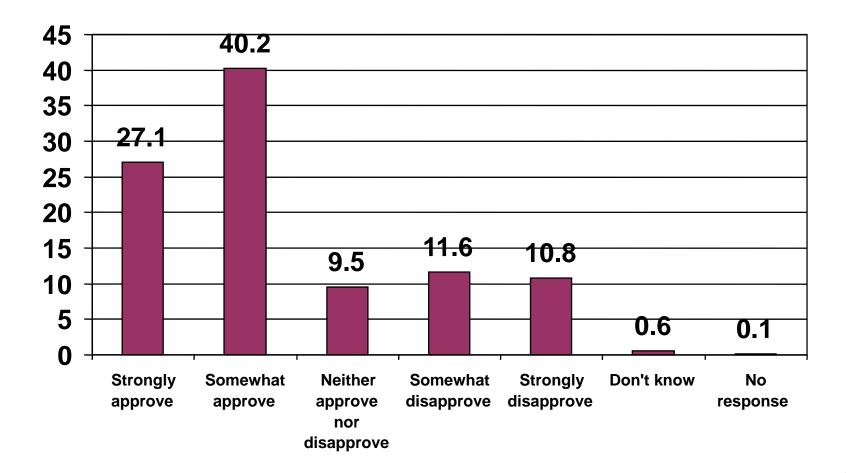


#### VIEWS ON THE STATE OF THE COUNTRY AND THE GOVERNMENT

# Overall, would you say that the country is headed in the right direction or the wrong direction?



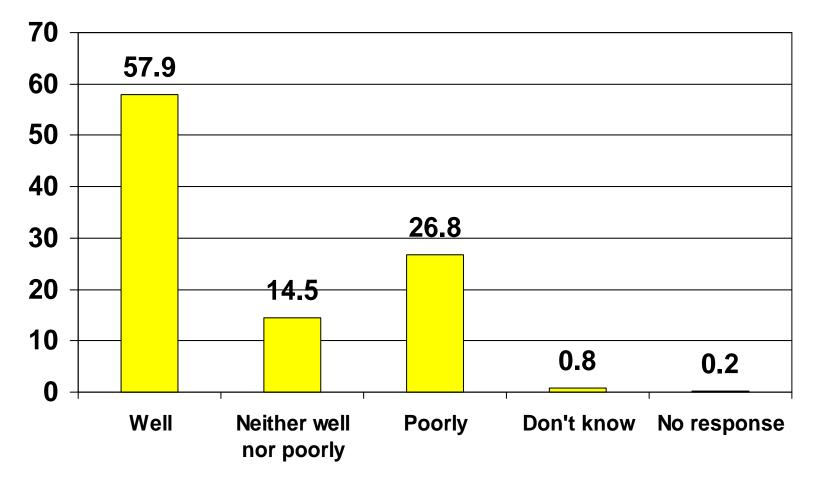
Do you approve or disapprove of the job the government has done running the country since the 2002 elections?



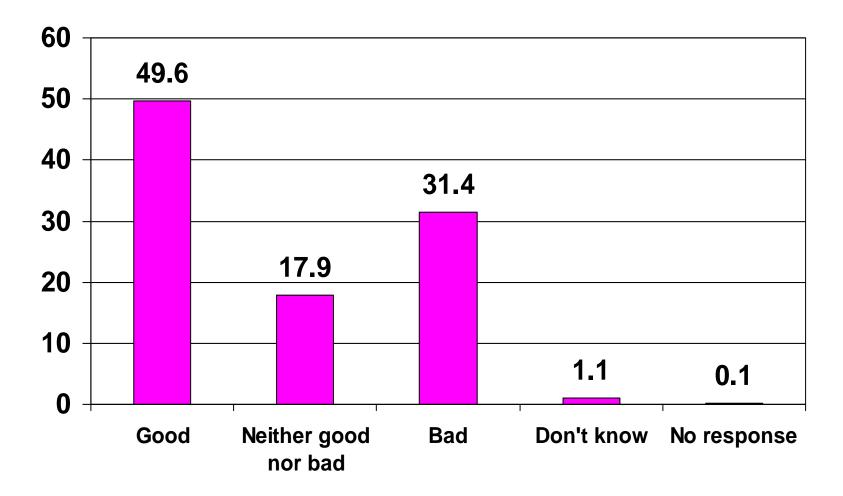
#### **Government Approval by Province**

	Approve	Neither approve nor disapprove	Disapprove	Don't know	No response
Central	84.5%	8.4%	6.50%	0.2%	0.40%
Coast	56.4%	10.4%	32.4%	0.8%	0.0%
Eastern	75.8%	5.4%	18.2%	0.6%	0.0%
Nairobi	50.4%	14.4%	35.2%	0.0%	0.0%
North Eastern	80.9%	1.6%	17.4%	0.0%	0.0%
Nyanza	71.1%	11.5%	28.4%	1.8%	0.0
Rift Valley	62.6%	13.2%	23.5%	0.4%	0.30%
Western	71.1%	4.1%	24.3%	0.6%	0.0%

## Has the government done well or done poorly in fulfilling its election promises from 2002?



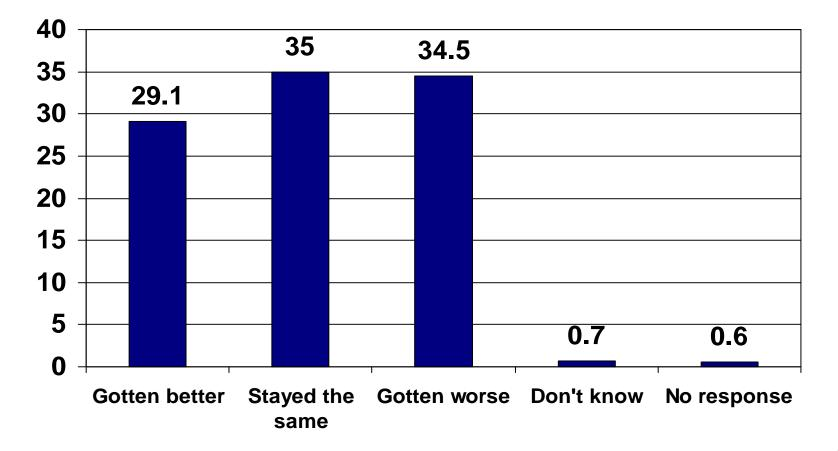
## Would you say the condition of Kenya's economy is good or bad?



#### **Perception of Economy by Province**

	Good	Neither good nor bad	Bad	Don't know	No response
Central	68.8%	20.2%	10.5%	0.4%	0.0%
Coast	23.6%	29.20%	45.6%	1.6%	0.0%
Eastern	56.6%	10.4%	30.8%	1.8%	0.4%
Nairobi	42%	25.8%	31.1%	1.1%	0.0%
North Eastern	76.2%	4.8%	19.1%	0.0%	0.0%
Nyanza	39.3%	15.7%	43%	2.1%	0.0%
Rift Valley	47.3%	21.3%	30.8	0.6%	0.0%
Western	50.9%	9.6%	38.9%	0.6%	0.0%

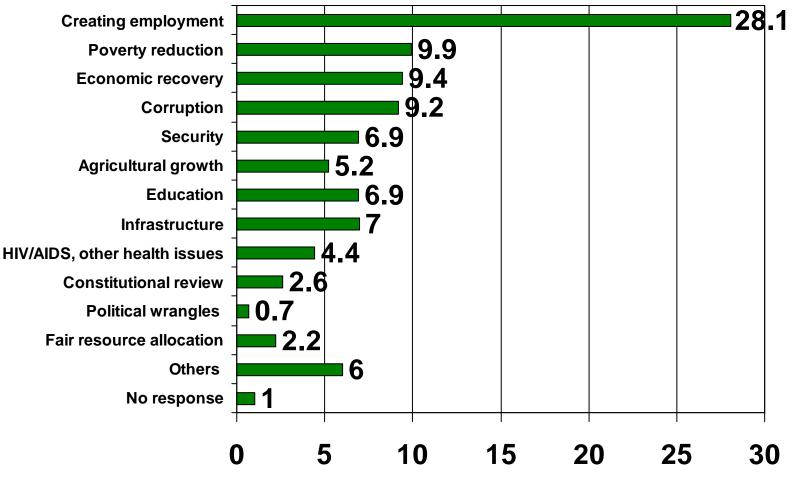
Would you say that your personal economic condition has gotten better, stayed the same or gotten worse over the past five years?




#### **Perception of Economy by Province**

	Gotten better	Stayed the same	Gotten worse	Don't know	No response
Central	46.9%	28.20%	23.70%	0.6%	0.6%
Coast	14.4%	36.4%	48.0%	0.8%	0.4%
Eastern	35.2%	26.20%	36.2%	1.4%	1.0%
Nairobi	18.2%	50.8%	30.3%	0.4%	0.4%
North Eastern	30.2%	57.1%	12.70%	0.0%	0.0%
Nyanza	23.1%	32.6%	43.4%	0.7%	0.2%
Rift Valley	27.2%	34.70%	36.5%	0.7%	0.9%
Western	26.6%	43.9%	29.2%	0.0%	0.3%

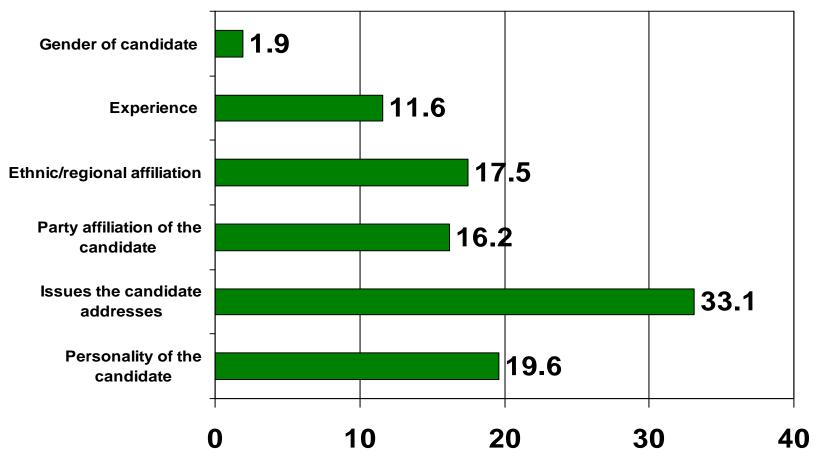
## What is the most important issue the Kenyan government should address?



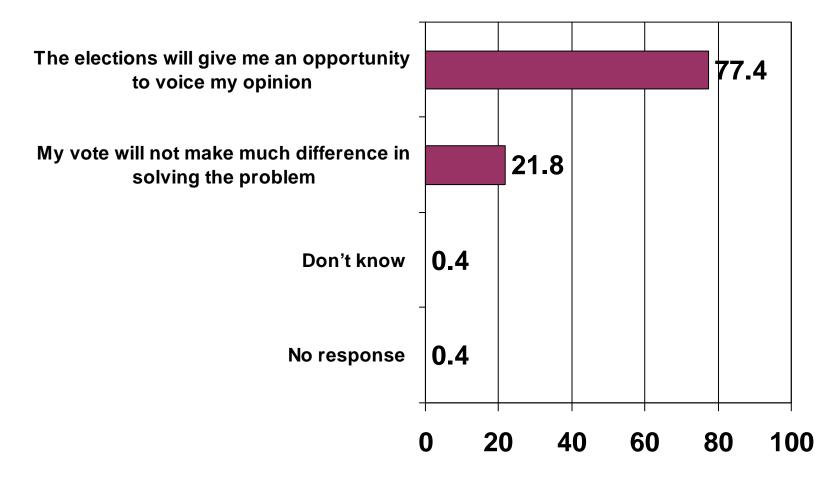


### VIEWS ON THE 2007 GENERAL ELECTIONS

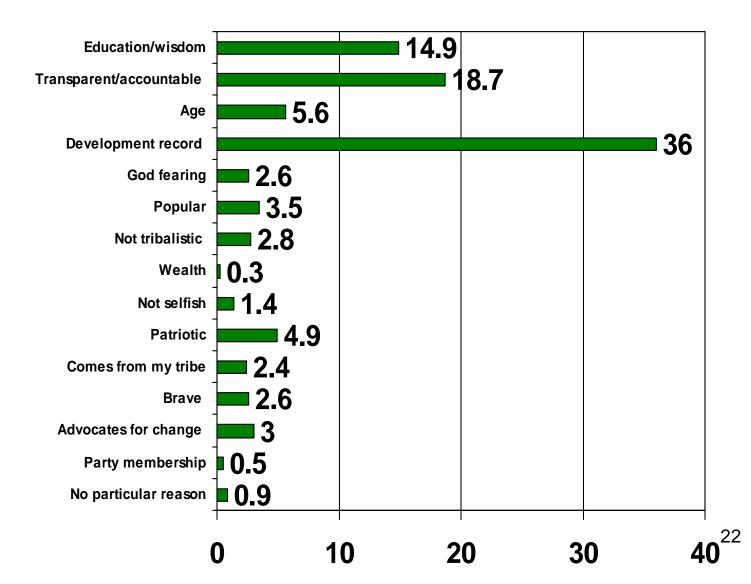
# In your opinion what is the strongest influencing factor in deciding how most Kenyans vote?




#### Which of the two statements best describes how you feel about the general elections to be held next year (2007)?



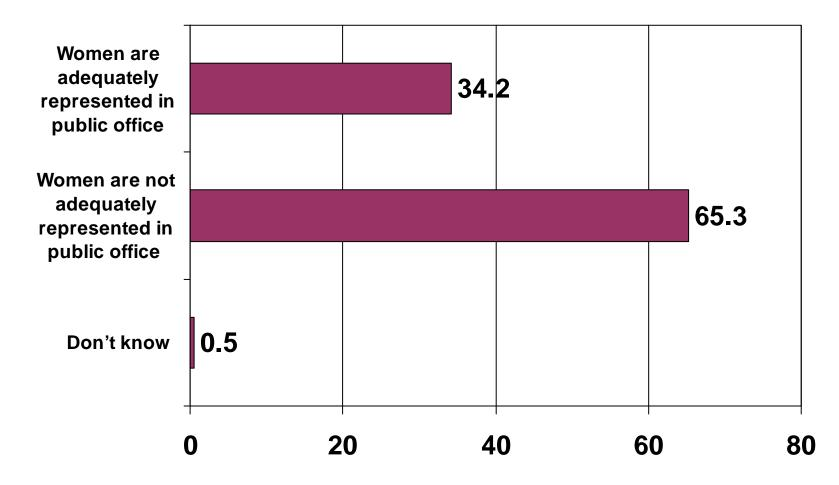
## What is the main reason for your choice of presidential candidate?



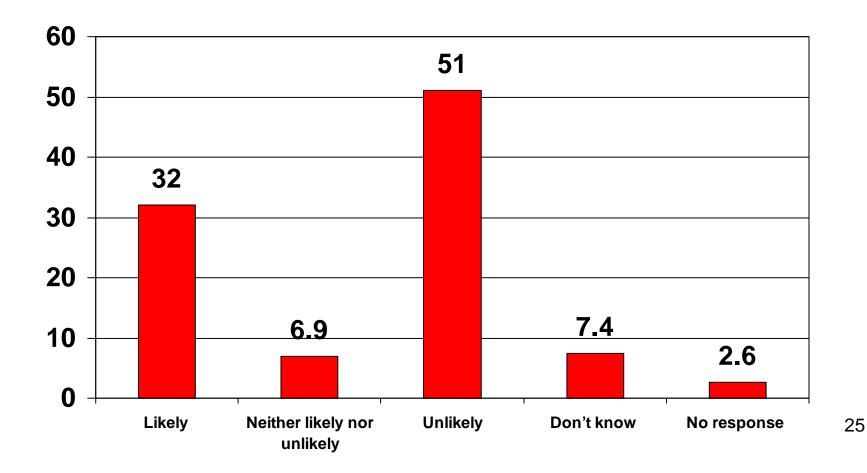


#### **VIEWS ON WOMEN LEADERSHIP**

#### In your opinion, which of the following statements best describes how women are represented in public office in Kenya?



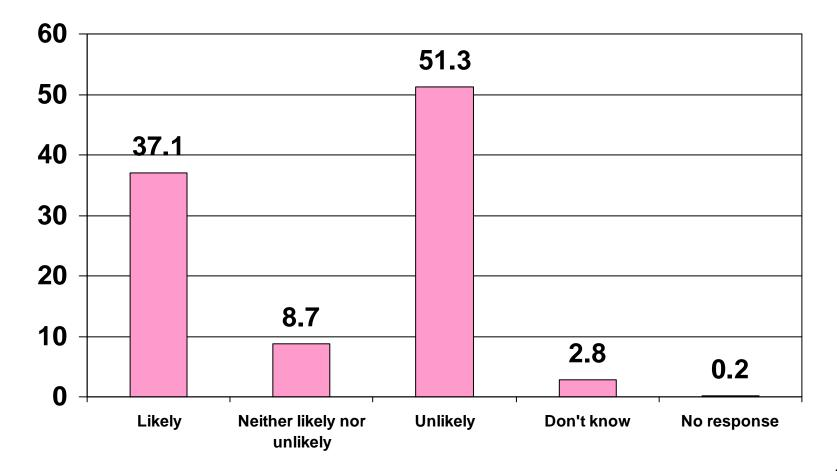
## Would the people you know be likely or unlikely to vote for a female presidential candidate?



#### Would the people you know be likely or unlikely to vote for a female candidate for president?


	Likely	Neither likely nor unlikely	Unlikely	Don't know	No response
Men	28.2%	5.8%	57.3%	6.7%	2.0%
Women	36%	8.1%	44.6%	8.2%	3.2%

#### Would voters in your constituency be likely or unlikely to vote for a female candidate for parliament?



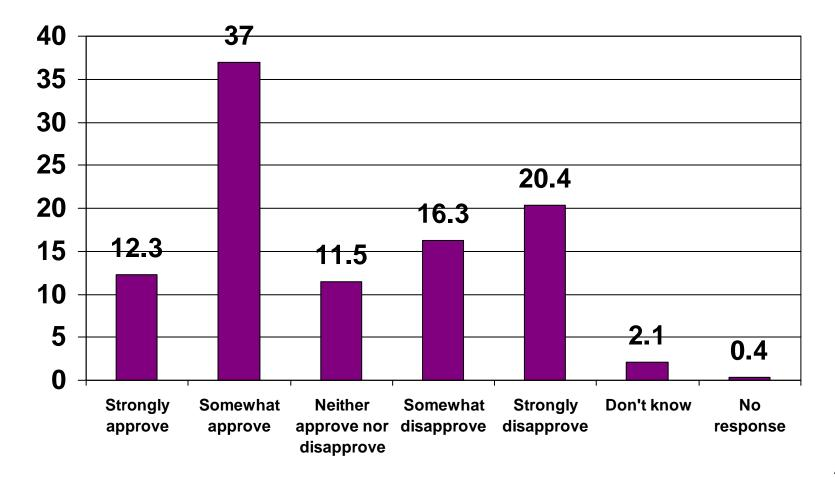
#### Would the people in your constituency be likely or unlikely to vote for a female candidate for parliament?

	Likely	Neither likely nor unlikely	Unlikely	Don't know	No response
Men	33.6%	8.8%	54.9%	2.5%	0.2%
Women	40.6%	8.6%	47.6%	3.2%	0.1%

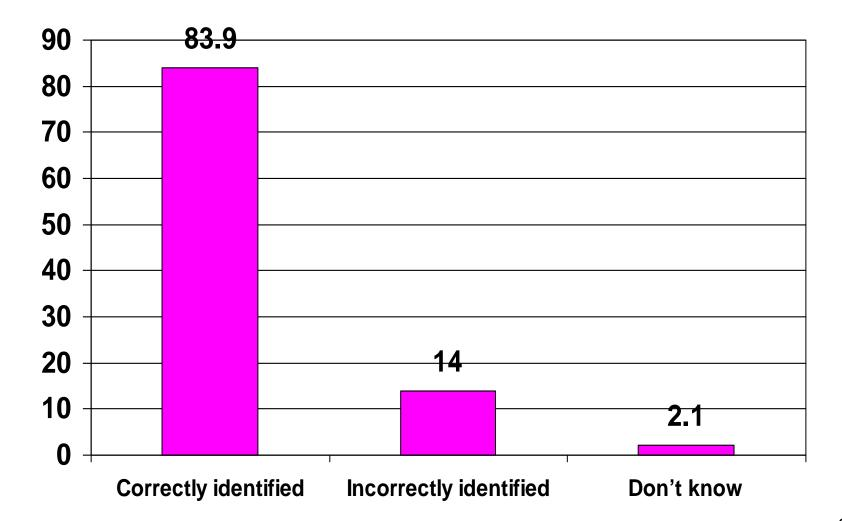


#### VIEWS ON THE 9<sup>TH</sup> PARLIAMENT

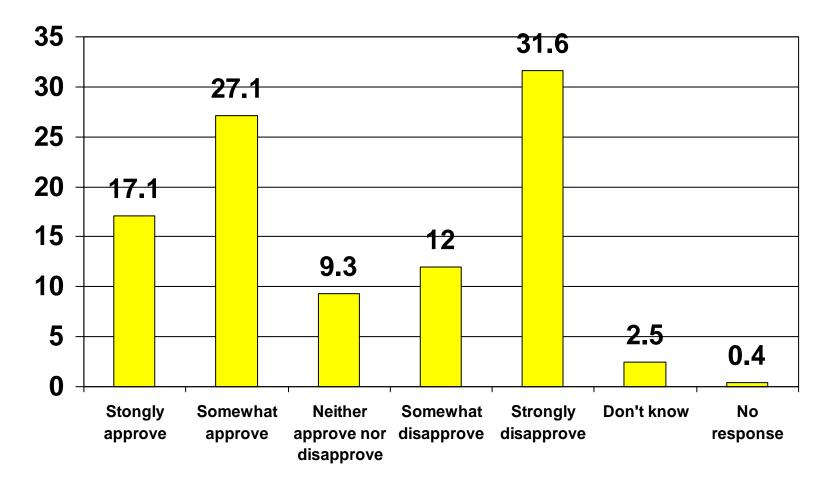
# Do you approve or disapprove of the current parliament's performance since the 2002 elections?



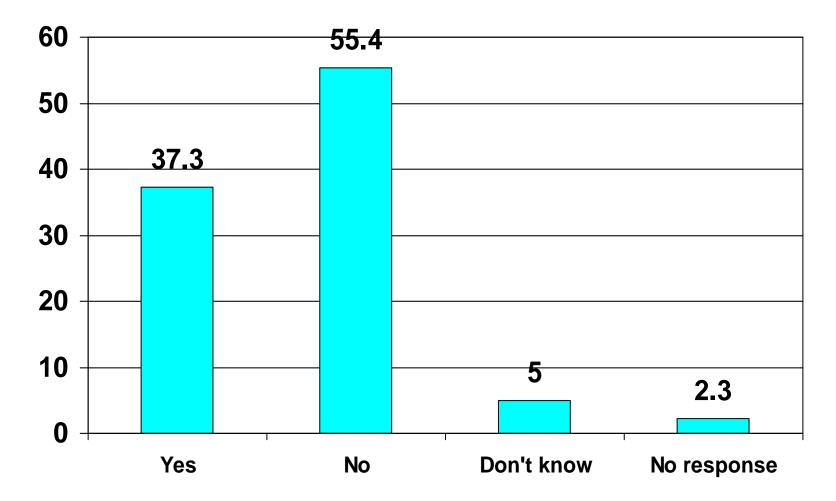
#### Who is your member of parliament?



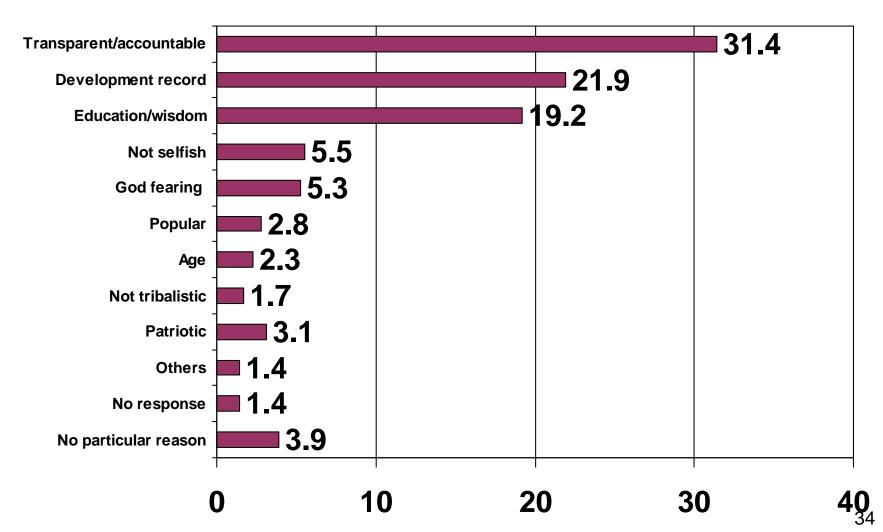
#### Do you approve or disapprove of your own member of parliament's performance since the 2002 elections?




## Do you think your member of parliament deserves to be re-elected?



# What is the single most important quality a parliamentary candidate should have?

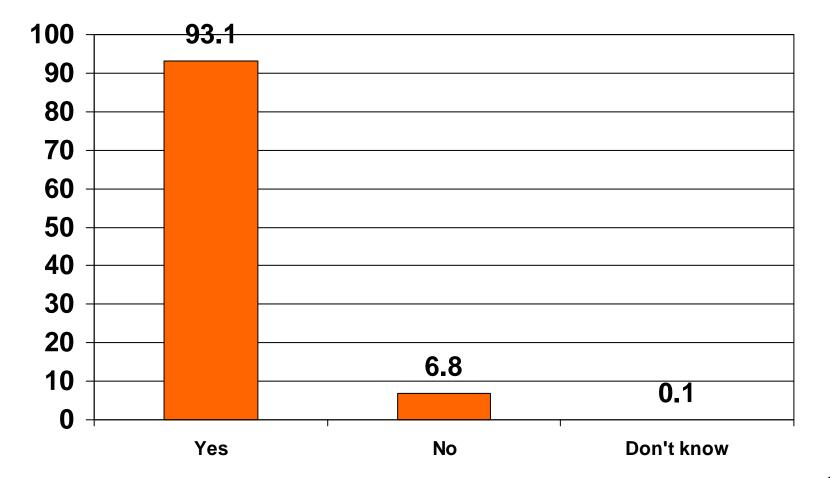




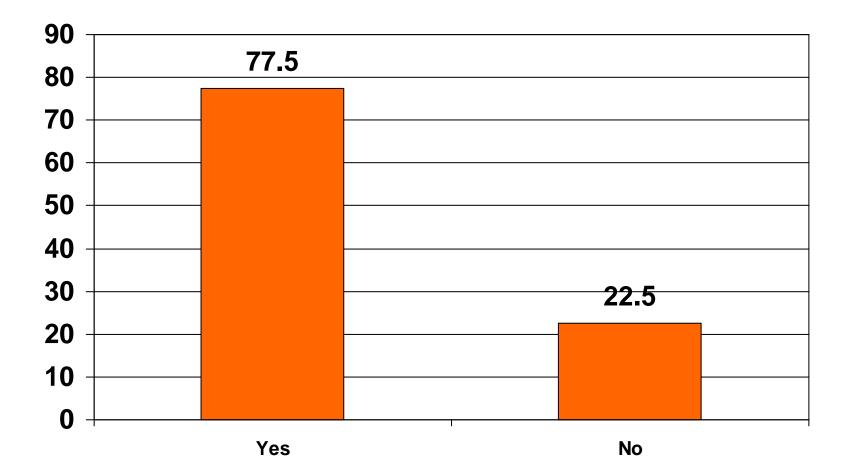
#### VIEWS ON THE CONSTITUENCY DEVELOPMENT FUND (CDF)

In 2003, the Kenyan Parliament established the CDF, seeking to decentralize development planning by devoting a percentage of the national budget to constituency-level development projects, to be directed by local committees. However, critics have pointed out that the Member of Parliament (MP) representing each constituency wields a great deal of influence over the makeup and decisions of the committee, and some MPs have been accused of using the CDF as a tool for political and financial advancement.

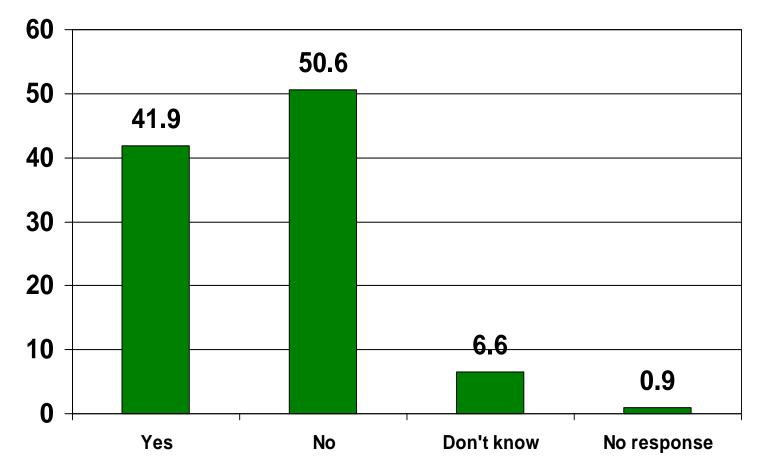
#### Have you ever heard or read about the (CDF)?



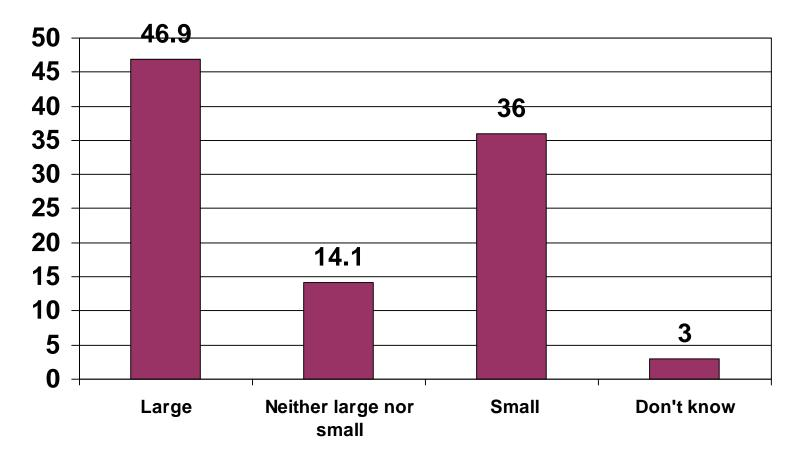
## Are you aware of any CDF projects in your area?



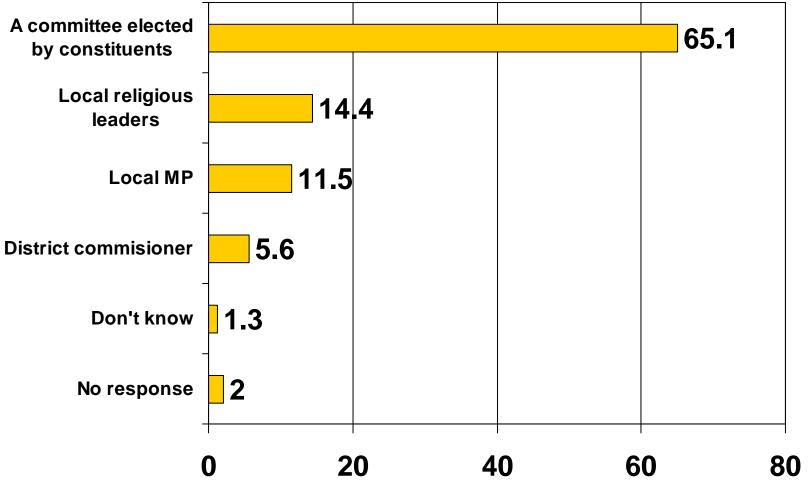
## Would you say that the CDF program in your constituency is managed in an open way?



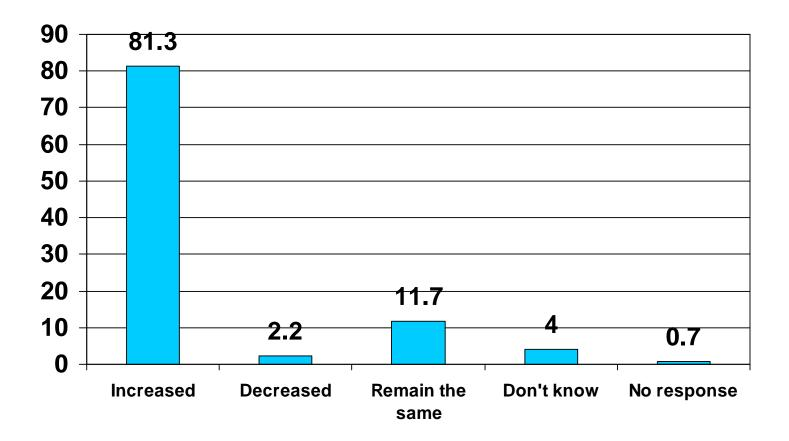
## Has the impact of CDF program in your constituency been large or small?




### Which of the following would you most trust to manage the CDF?



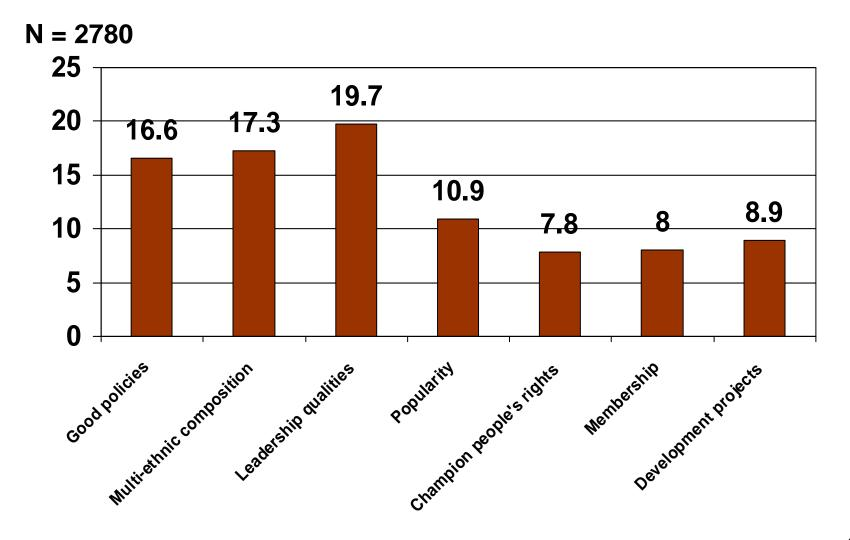
## Should the amount of CDF funds be increased, decreased or remain the same?



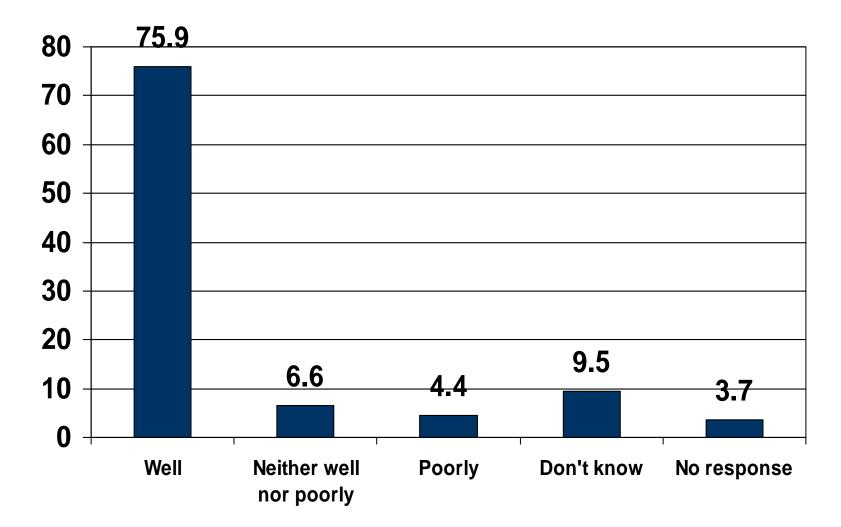


#### **VIEWS ON POLITICAL PARTIES**

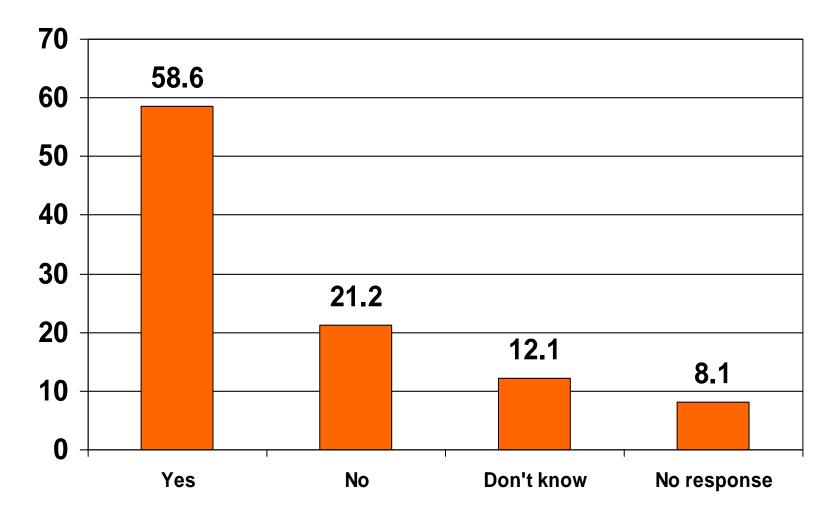
### (Asked of those indicating support for a particular party) Why do you support that party?



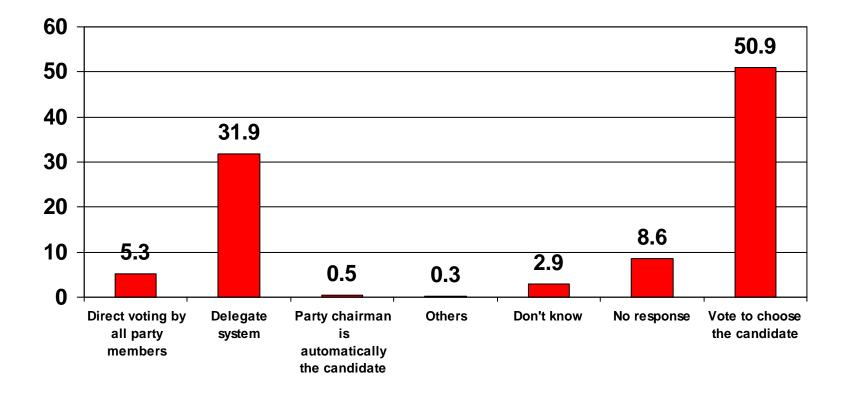
## Does your own party represent your interests well or poorly?



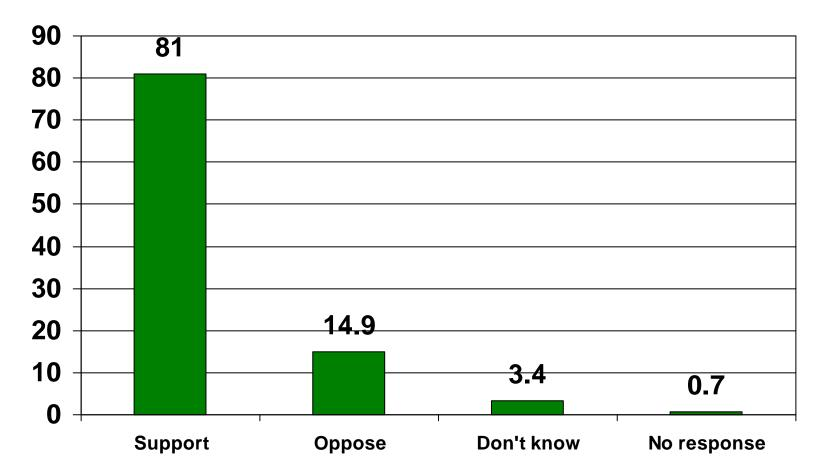
## Does your party do enough to consult with its members in making decisions?




# Which one of the following methods do you think political parties should use to nominate their presidential candidates?



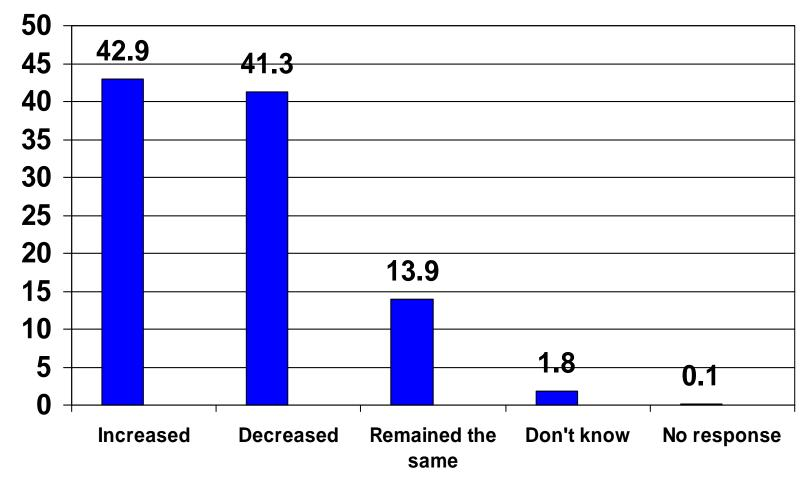
When I say "coalition" I mean two or more political parties coming together for a common cause. Do you support or oppose such coalitions?



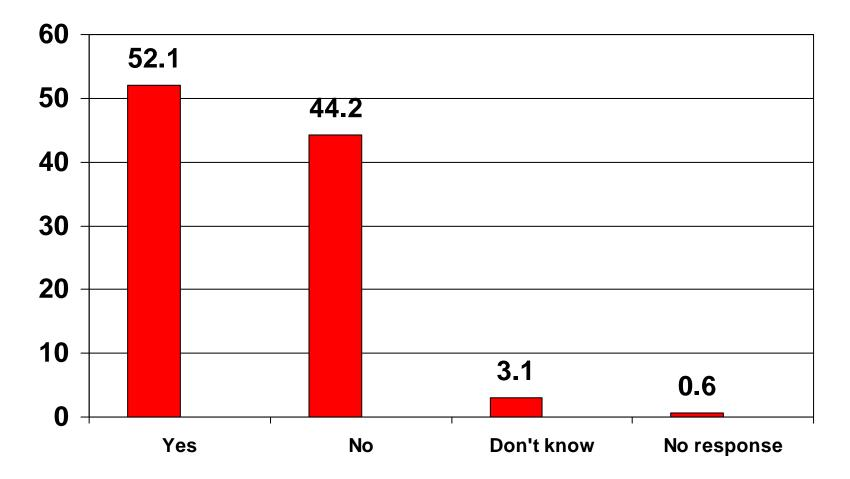


#### **VIEWS ON CORRUPTION**

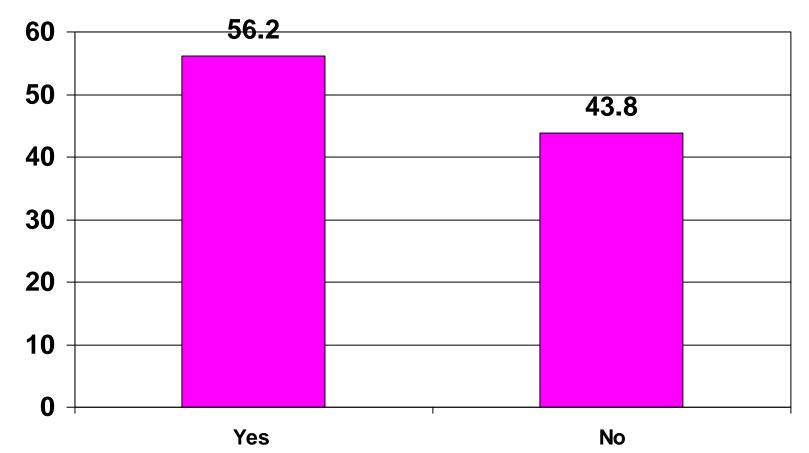
#### Would you say that corruption has increased, decreased or remained the same since the 2002 elections?




## Do you think that the government is committed to the fight against corruption in Kenya?



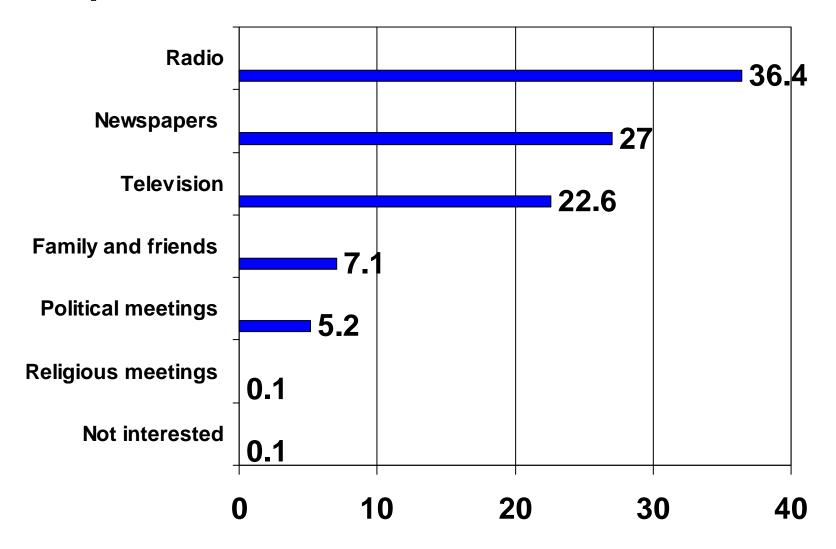
Do you know any person who was offered money or gifts by politicians so that he/she would vote for them in the last general elections?



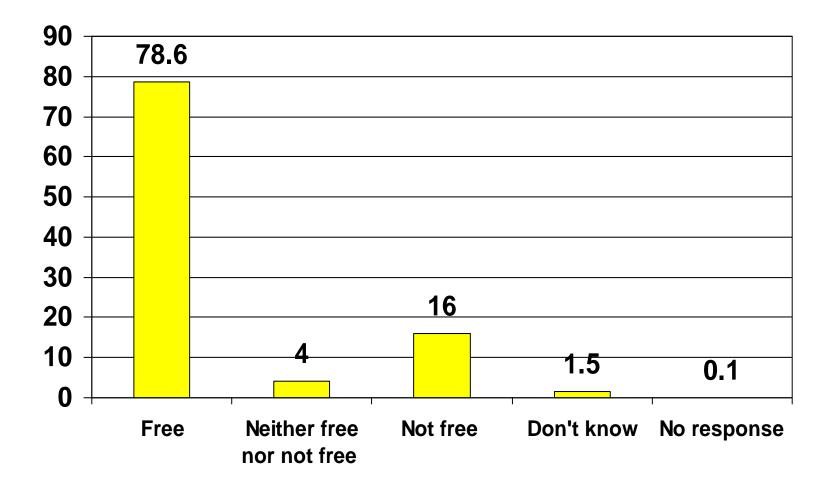


#### VIEWS ON THE MEDIA AND FREEDOM OF EXPRESSION

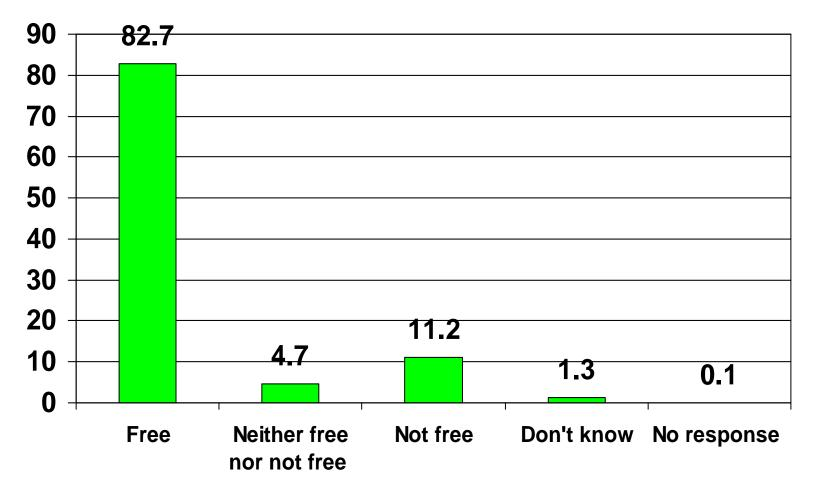
### What are your two main sources of information on politics?



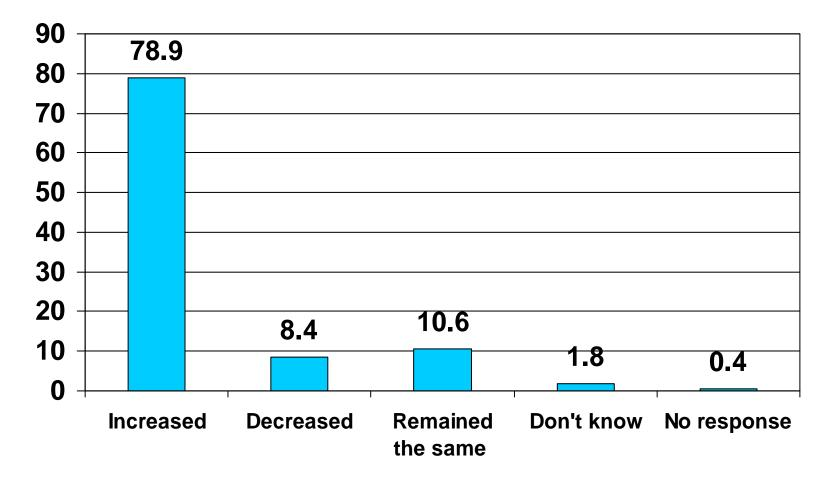
## Overall, would you say that the Kenyan media is free or not free to accurately report news?



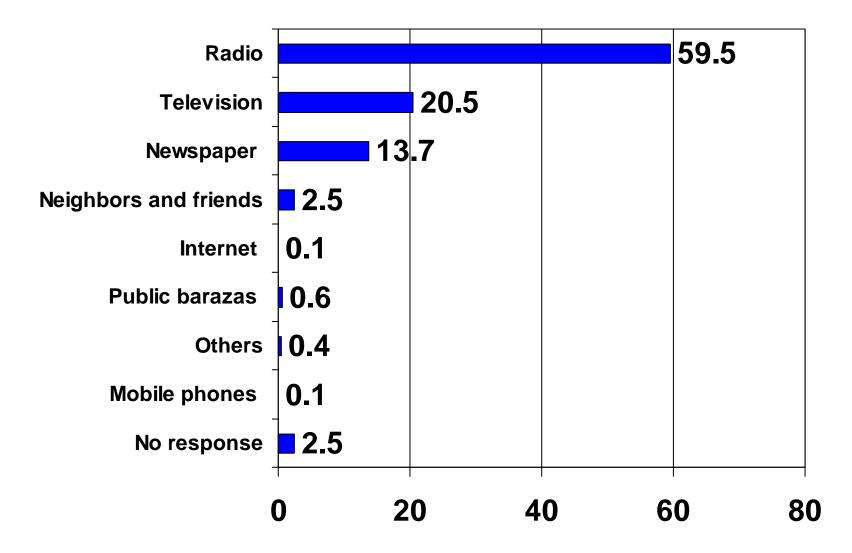
#### Overall, would you say that Kenyans are free or not free to openly express their political opinions?



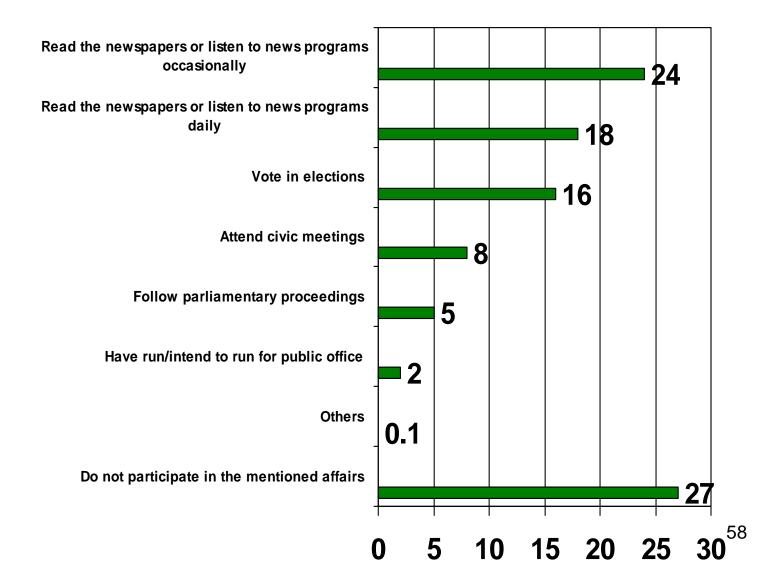
Would you say that Kenyans' freedom of expression has increased, decreased or remained the same since the 2002 elections ?




#### Where do you get most of your news?



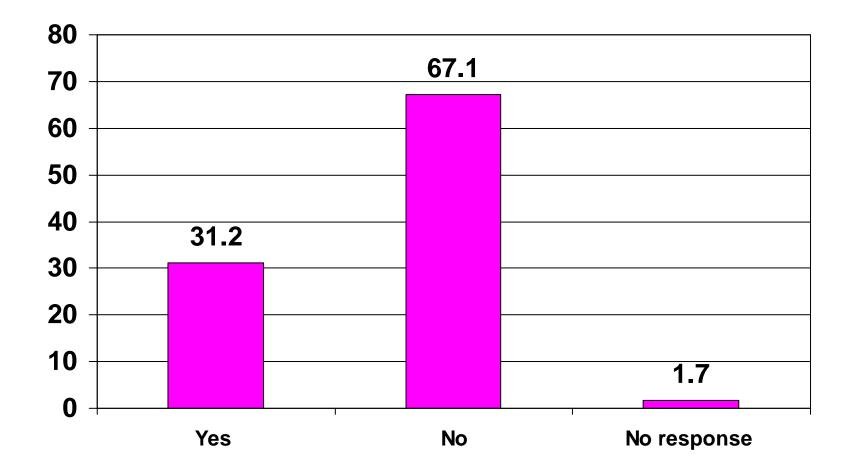
### To what extent to do you participate in public affairs?



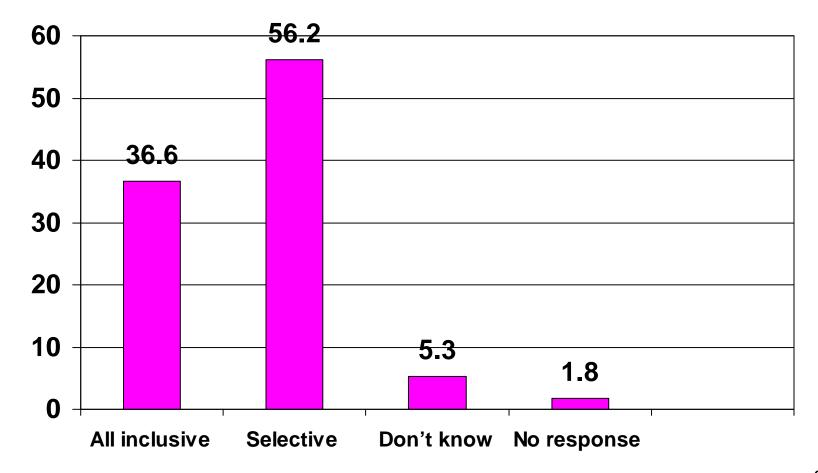


### **VIEWS ON THE CONSTITUTION**

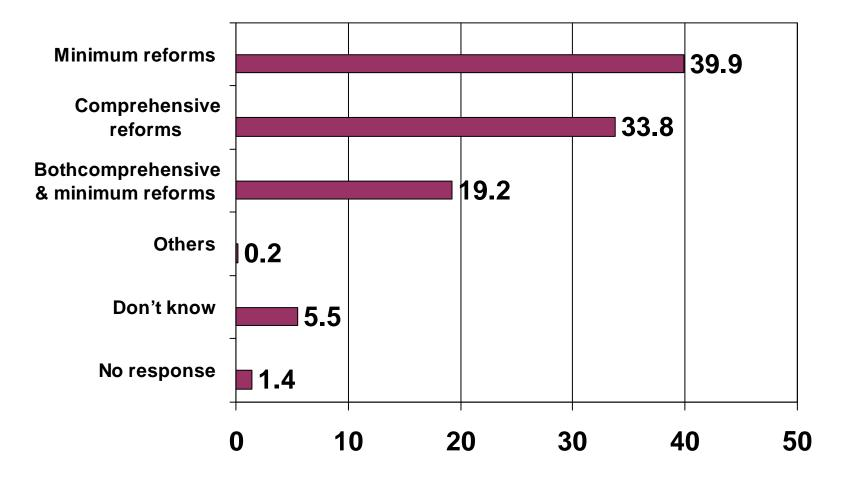
Have you ever heard or read about the multisectoral review steering committee on the constitution reviews?



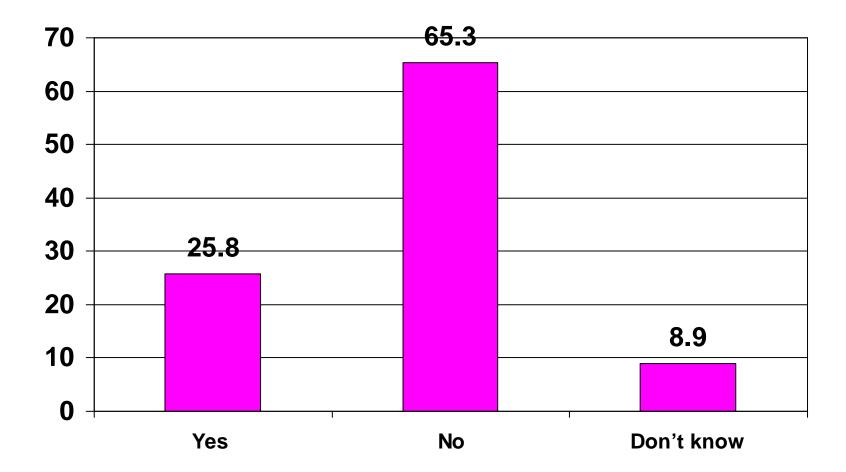
# Which of the following statements best describe the composition of the multi-sectoral committee on the constitution reviews?



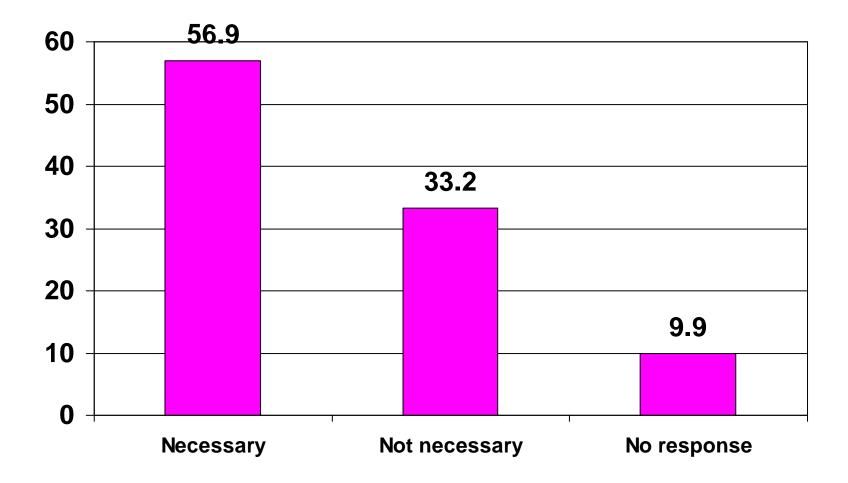
## In your own opinion, what is the work of the constitutional review committee?



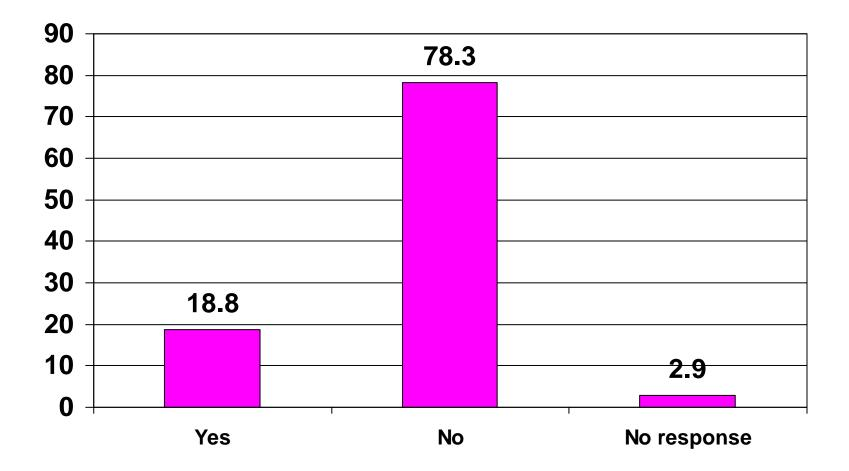
## Do you think the committee can deliver a new constitution before the next general elections in 2007?



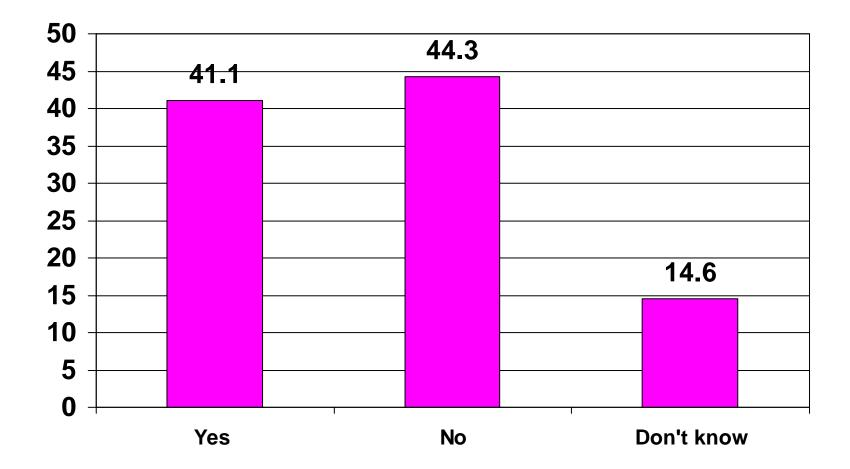
#### What is your opinion on minimum reforms?



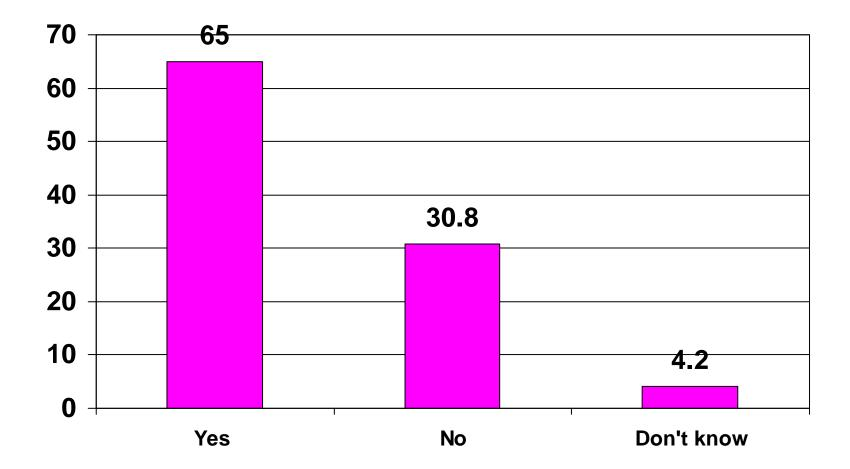
## In your opinion should the elections be postponed if the constitution review is not complete?



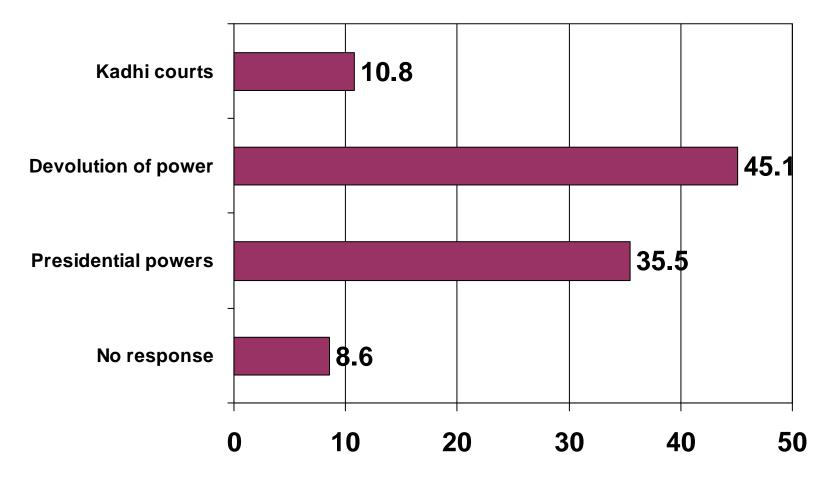
#### Do you the believe the new government would finish the draft process and enact a new constitution?



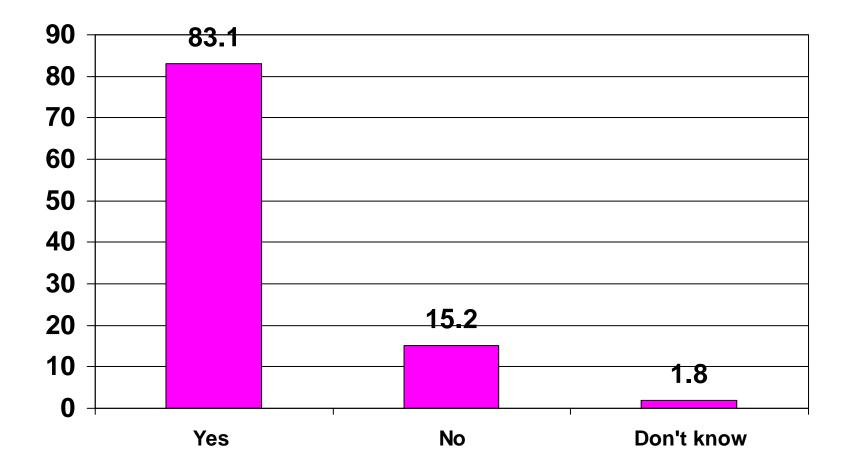
## In your opinion should a fixed election date for future elections be written in the new constitution?



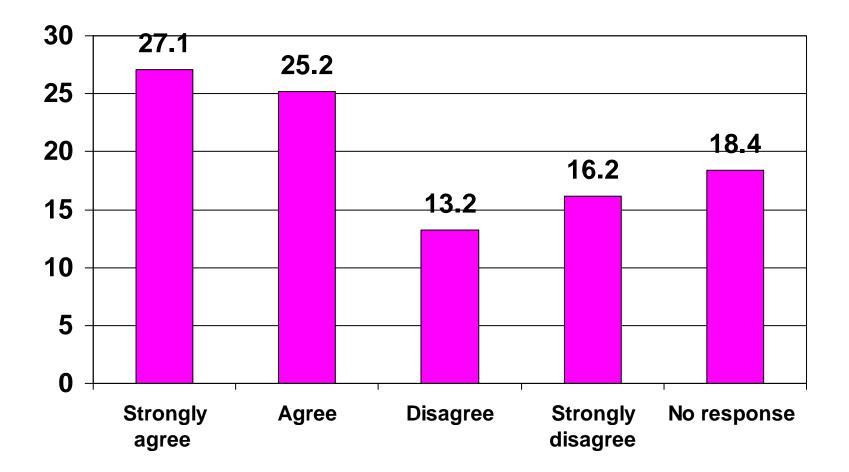
# In your opinion which of the following is the most contentious issue in the constitutional reform?



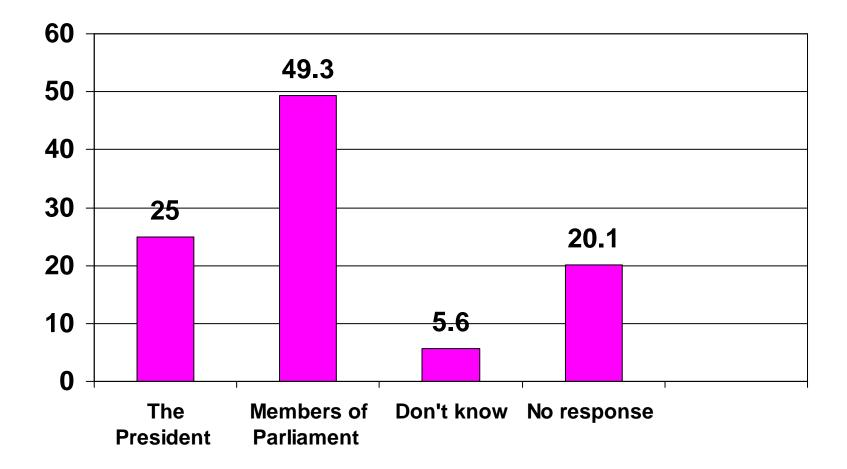
## Have you ever heard of the proposal to create a post of prime minister?



## What is your opinion about the creation of a post of a prime minister?



#### Who should appoint the prime minister?



## Under the current constitution, the president appoints the vice president after his own election. What is your opinion regarding this issue ?

