

Central Region of Iraq Survey of Public Opinion September 14-20, 2011

Survey Methodology





SURVEY METHODOLOGY

- Interviews were conducted September 14-20, 2011.
- Data collection was performed by trained employees of the International Republican Institute (IRI). The sample frame was based on the latest population estimates by the Iraq Central Organization for Statistics and Information Technology and a 2007-2008 United Nations World Food Program survey. Consultative guidance on fieldwork and analysis was provided by Pechter Polls of Princeton, New Jersey.
- Throughout this survey, the Central Region refers to the provinces of Baghdad, Wasit, Babil, Karbala and Najaf. Central Region data from previous IRI polling reflects the weighted sample of these five provinces.
- The target population Central Region is adults age 18 years and older. A stratified multi-stage sample procedure was used for interviewing. Population within provinces was broken down by districts and geography (urban/rural). Quotas were set by district and by geography within each district.
- Sample starting points were chosen within districts based by either going to the center of the mahala or to the largest mosque and dropping a pen or pencil on the ground and spinning it. The direction the pen/pencil pointed toward was the direction that the interviewing started. Every fourth dwelling on the left side of the nearest street was sampled until the quota was met. At the discretion of the enumerator, either the last birthday method or Kish table method was used for actual respondent selection within each household.

SURVEY METHODOLOGY

- A total of 1,182 interviews were completed, with a response rate of 73 percent in the region. The margin of error is plus or minus 2.85 percent overall. Quotas were set by province to allow for provincial analysis and all 1,182 interviews have been weighted proportionally by province and gender.
- After the data was collected, provincial results were weighted in proportion to the Central Region population. For example, Babil represents 12.9 percent of the registered voters in the Central Region; therefore the 150 interviews collected from Babil were weighted to 12.9 percent of all interviews. Similar weighting was applied to each province to ensure that data are consistent with actual registered voter estimates and previous surveys.
- Gender in the survey was 63 percent male and 37 percent female. Gender was weighted to reflect the estimated numbers in the Central Region: 51 percent male and 49 percent female.
- Verification was performed on 10 percent of the sample, either by actual observation or through follow-up interviews.
- Figures in charts and tables may not sum to 100 percent due to rounding error; in all cases where don't know or refuse to answer rates are more than 10 percent, the information is displayed.
- The information in this report has been compiled in accordance with international standards for market and social research methodologies.

SURVEY METHODOLOGY Unweighted demographics

| Age | Male | Female | Total |
|-------|------|--------|-------|
| 18-24 | 35% | 6% | 25% |
| 25-31 | 30% | 11% | 23% |
| 32-38 | 16% | 14% | 15% |
| 39-52 | 14% | 46% | 25% |
| 53+ | 6% | 23% | 12% |

| Gender | Percent |
|--------|---------|
| Male | 63.3 |
| Female | 36.7 |

| Location | Percent |
|---------------------------|---------|
| City more than 1 million | 9.5 |
| City of 250,000-1 million | 12.1 |
| City of 50,000-250,000 | 32.3 |
| Urban less than 50,000 | 16.1 |
| Rural | 30.0 |

SURVEY METHODOLOGY Unweighted demographics

| Ethnicity | Baghdad | Wasit | Babil | Karbala | Najaf | Total |
|-----------|---------|-------|-------|---------|-------|-------|
| Arab | 95% | 96% | 99% | 94% | 99% | 96% |
| Kurd | 3% | 4% | 1% | 3% | 1% | 3% |
| Turkmen | 1% | 0% | 0% | 2% | 0% | 1% |

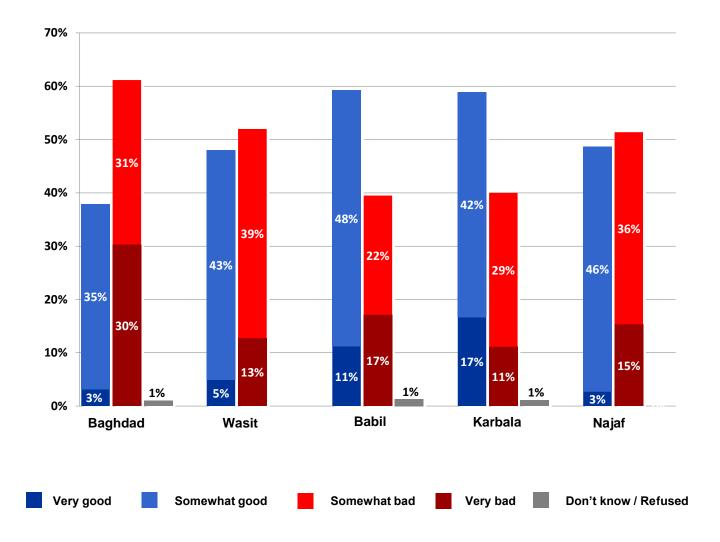
| Religion | Baghdad | Wasit | Babil | Karbala | Najaf | Total |
|-----------------|---------|-------|-------|---------|-------|-------|
| Sunni Muslim | 22% | 0% | 3% | 11% | 2% | 15% |
| Shia Muslim | 56% | 98% | 94% | 89% | 96% | 71% |
| Christian | 1% | 0% | 0% | 0% | 0% | 1% |
| Other | 17% | 1% | 1% | 0% | 0% | 10% |
| Refused | 5% | 1% | 2% | 0% | 2% | 3% |

Indicators





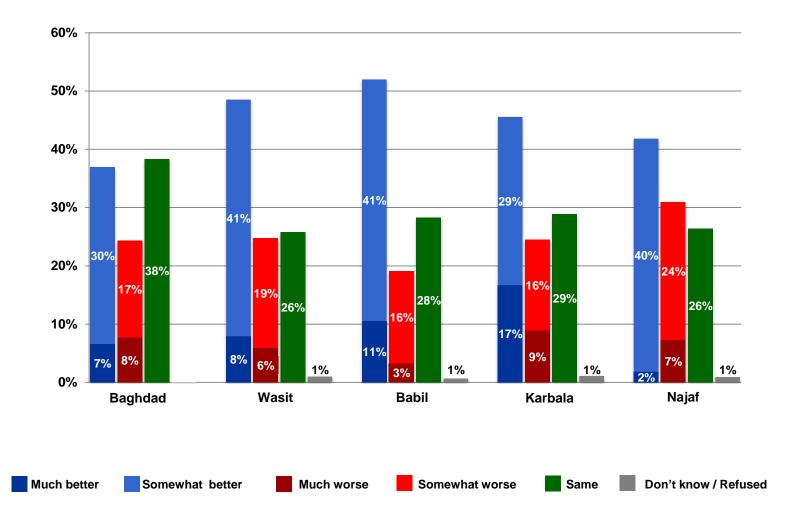
How would you describe the current economic situation in Iraq: Is it very good, somewhat good, somewhat bad or very bad?



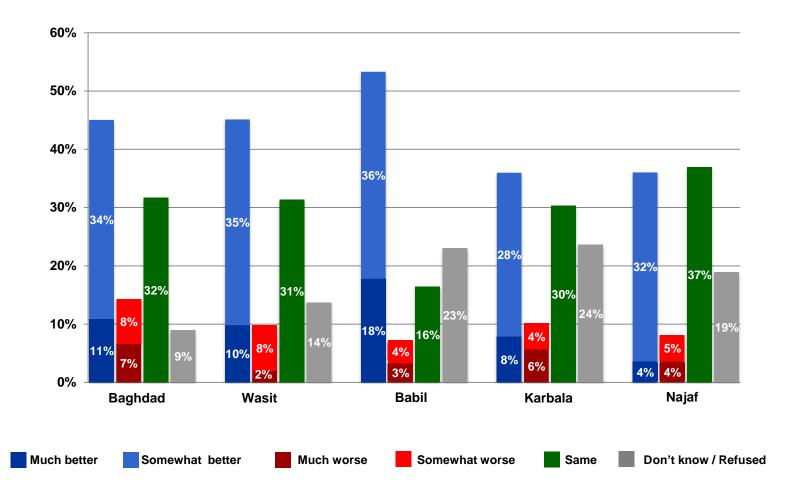
Please tell us which answer best describes your current economic situation:

| | Baghdad | Wasit | Babil | Karbala | Najaf |
|--|---------|-------|-------|---------|-------|
| I have trouble feeding myself and my family, and buying even the most essential things for survival. | 17% | 18% | 14% | 13% | 13% |
| I have enough means for survival, but I do not have enough money for extra things. | 56% | 58% | 47% | 58% | 54% |
| I am able to afford things like new clothes and eating at restaurants but not often. | 19% | 19% | 26% | 22% | 26% |
| I am able to afford things like new clothes and eating out and also support other members of my family who can't. | 7% | 5% | 12% | 5% | 5% |
| Don't know / Refused | 1% | 0% | 1% | 2% | 3% |

Over the last year, has your household's financial situation: Gotten much better, gotten somewhat better, gotten somewhat worse, gotten much worse or stayed the same?



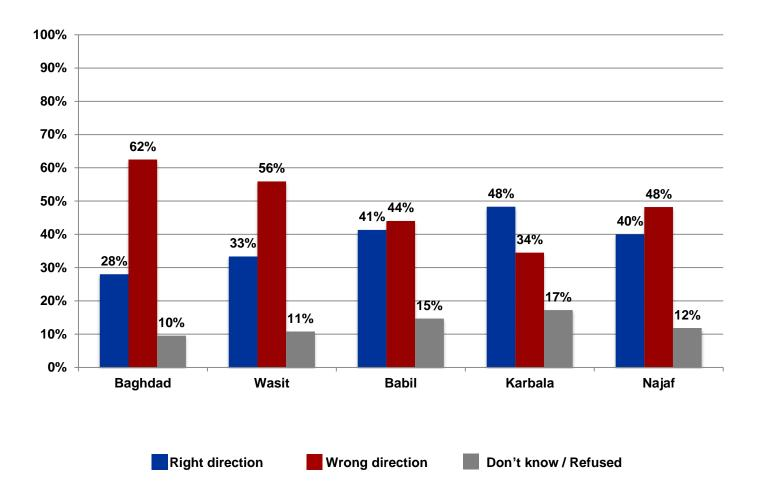
Thinking ahead to next year, do you expect your household's financial situation to: Get much better, get somewhat better, get somewhat worse, get much worse or stay the same?



Please tell me if that individual's opinion has a strong influence, some influence or has no influence on you and your opinion on current events and politics.

| | Strong influence | Some influence | No influence | Don't know / Refused |
|---------------------------|------------------|----------------|--------------|----------------------|
| Religious leader | 42% | 29% | 27% | 2% |
| Tribal leader | 35% | 31% | 32% | 2% |
| Union leader | 3% | 11% | 70% | 16% |
| Political party leader | 9% | 16% | 64% | 12% |
| Head of household | 78% | 11% | 8% | 3% |
| Government official | 10% | 20% | 61% | 10% |

Now thinking about how things are going, not for you personally, but for Iraq as a whole, how would you say things are going overall these days? Are they going in the right direction or the wrong direction?



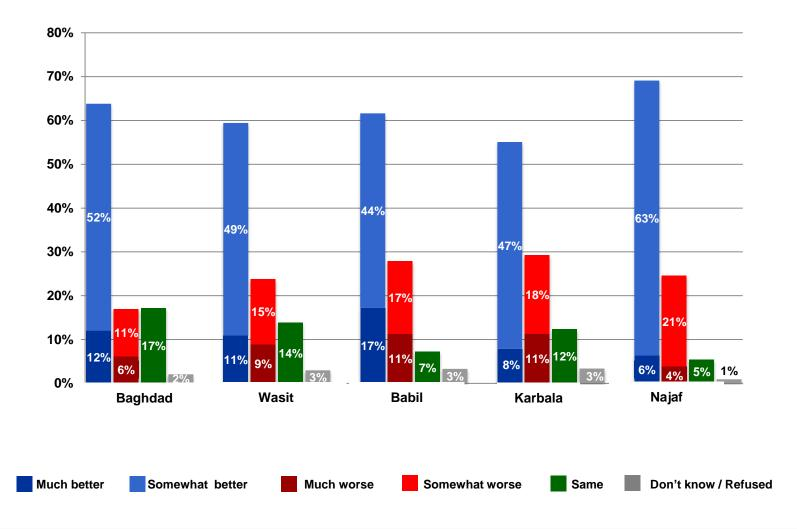
Now thinking about how things are going, not for you personally, but for Iraq as a whole, how would you say things are going overall these days? Are they going in the right direction or the wrong direction?

| | | Right direction | Wrong direction | Don't know / Refused |
|---------|----------------|-----------------|-----------------|-------------------------|
| | | | | |
| Baghdad | June 2010 | 41% | 53% | 0% |
| | October 2010 | 30% | 62% | 1% |
| | September 2011 | 28% | 62% | 10% |
| | | | | |
| Wasit | June 2010 | 48% | 52% | 0% |
| | October 2010 | 28% | 70% | 0% |
| | September 2011 | 33% | 56% | 11% |
| | | | | |
| Babil | June 2010 | 48% | 53% | 0% |
| | October 2010 | 58% | 32% | 1% |
| | September 2011 | 41% | 44% | 15% |
| | | | | |
| Karbala | June 2010 | 53% | 47% | 0% |
| | October 2010 | 70% | 24% | 2% |
| | September 2011 | 48% | 34% | 17% |
| | | | | |
| Najaf | June 2010 | 53% | 47% | 0% |
| | October 2010 | 50% | 38% | 1% |
| | September 2011 | 40% | 48% | 12% |

Not personally, but in terms of the country as a whole, what in your opinion is the single biggest problem facing the country as a whole?

| | First biggest problem | Second biggest problem |
|-----------------------|-----------------------|------------------------|
| Water and electricity | 39% | 17% |
| Security | 22% | 17% |
| Unemployment | 12% | 22% |
| Government corruption | 13% | 11% |
| Living standards | 6% | 12% |
| Paving roads | 2% | 5% |
| Wages and salaries | 2% | 4% |
| Education | 1% | 4% |
| Health care | 0% | 3% |
| Sewage system | 1% | 2% |
| Waste management | 1% | 2% |
| Don't know / Refused | 0% | 1% |

Over the last year, would you say that security in Iraq has: Gotten much better, gotten somewhat better, gotten somewhat worse, gotten much worse or stayed the same?



Over the last year, would you say the security in Iraq has: Gotten much better, gotten somewhat better, gotten somewhat worse, gotten much worse or stayed the same?

| | | Total of much better and somewhat better | Total of much worse and somewhat worse | Stayed the same | Don't know / Refused |
|---------|----------------|--|--|-----------------|-------------------------|
| Baghdad | June 2010 | 77% | 22% | 0% | 1% |
| | October 2010 | 63% | 21% | 17% | 0% |
| | September 2011 | 64% | 17% | 17% | 2% |
| | | | | | |
| Wasit | June 2010 | 56% | 43% | 1% | 1% |
| | October 2010 | 51% | 37% | 13% | 0% |
| | September 2011 | 51% | 24% | 14% | 3% |
| | | | | | |
| Babil | June 2010 | 77% | 18% | 1% | 4% |
| | October 2010 | 77% | 14% | 9% | 1% |
| | Septemebr 2011 | 61% | 28% | 7% | 3% |
| | | | | | |
| Karbala | June 2010 | 83% | 17% | 0% | 0% |
| | October 2010 | 84% | 4% | 11% | 0% |
| | September 2011 | 55% | 29% | 12% | 3% |
| | | | | | |
| Najaf | June 2010 | 90% | 10% | 0% | 1% |
| | October 2010 | 80% | 8% | 11% | 0% |
| | September 2011 | 69% | 25% | 5% | 1% |

I am going to read you the names of some people, would you tell me the political party/coalition they are associated with or if you have not heard of them?

| | Correct identification | Incorrect identification | Refused | Don't know |
|---------------------|------------------------|--------------------------|---------|------------|
| Nouri Al-Maliki | 91% | 4% | 1% | 3% |
| Moqtada al Sadr | 87% | 7% | 2% | 5% |
| Ayad Allawi | 84% | 9% | 1% | 5% |
| Ammar al Hakim | 80% | 10% | 2% | 8% |
| Jalal Talabani | 74% | 14% | 2% | 10% |
| Massoud Barzani | 64% | 18% | 2% | 17% |
| Ibrahim Al-Ja'afari | 59% | 26% | 1% | 14% |
| Tariq Al-Hasmi | 54% | 24% | 2% | 20% |
| Osama Al-Nujaifi | 54% | 26% | 1% | 18% |
| Adel Abdel Mahdi | 52% | 26% | 2% | 19% |
| Barham Saleh | 45% | 27% | 2% | 25% |

Can you please tell me which party you are you most likely to support?

| | Baghdad | Wasit | Babil | Karbala | Najaf |
|---|---------|-------|-------|---------|-------|
| Iraqi Dawa Party/Nouri Al-Maliki | 20% | 40% | 28% | 33% | 25% |
| Iraqi Islamic Supreme Council/Ammar Al-Hakim | 8% | 15% | 9% | 4% | 12% |
| Iraqi National Accord/Ayad Allawi | 16% | 14% | 23% | 3% | 9% |
| National Reform Current/Ibrahim Al-Ja'afari | 2% | 7% | 9% | 4% | 11% |
| Iraqi Virtue Party/Hashim Al-Hashmi | 0% | 1% | 0% | 1% | 4% |
| Turkmen Front/Arshad al-Salihi | 0% | 0% | 0% | 0% | 0% |
| Sadrist Current/Muqtada Al-Sader | 12% | 19% | 13% | 16% | 26% |
| Iraqi Islamic Party/Iyad Al-Samrai | 1% | 0% | 1% | 0% | 0% |
| Tajdeed/Tariq Al-Hashmi | 2% | 0% | 1% | 0% | 0% |
| Iraqi Constitutional Party/Jawad Al-Bolani | 1% | 0% | 0% | 0% | 0% |
| Iraqi Front for National Dialogue/Salih Al-Mutlaq | 2% | 0% | 0% | 0% | 0% |
| Iraqiyoon Gathering/Usama al-Nujeifi | 1% | 0% | 0% | 0% | 0% |
| Assyrian Democratic Movement/Yundim Kenna | 0% | 1% | 0% | 0% | 0% |
| Iraqi Dawa Party-Iraq Organization/Hashim al- Mosawi | 0% | 0% | 0% | 1% | 1% |

National Issues

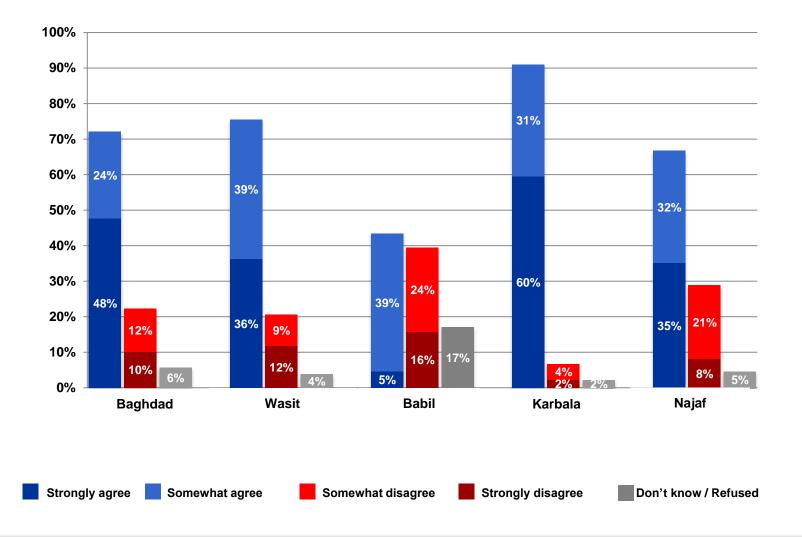




Now I am going to read a list of issues and for each one please tell me whether you feel that the situation has: Gotten better, gotten worse, or stayed the same over the last year.

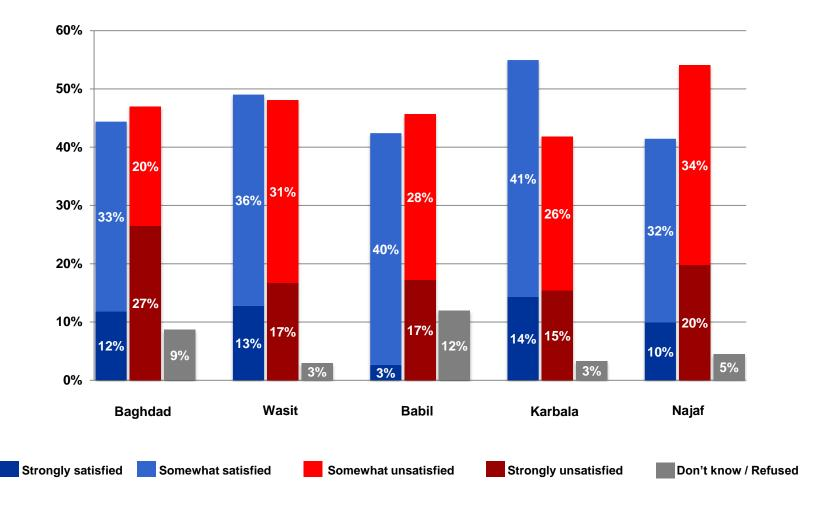
| | Much better | Somewhat better | Same | Somewhat worse | Much worse | Don't know |
|--------------------------------------|-------------|--------------------|------|-------------------|------------|------------|
| Electricity | 2% | 19% | 29% | 21% | 29% | 0% |
| Unemployment | 0% | 5% | 34% | 21% | 38% | 1% |
| Government corruption | 1% | 6% | 22% | 23% | 44% | 4% |
| Wages and salaries | 4% | 28% | 43% | 11% | 8% | 5% |
| Services like water, sewage, etc. | 3% | 26% | 28% | 16% | 26% | 1% |
| Health care | 7% | 34% | 27% | 14% | 16% | 2% |
| Education | 7% | 29% | 27% | 13% | 20% | 4% |

I am now going to read you a statement. Please tell me if you agree or disagree. Most of Iraq's oil revenues should go to the central government, not to the provinces. Do you agree strongly, agree somewhat, disagree somewhat or disagree strongly with this statement?

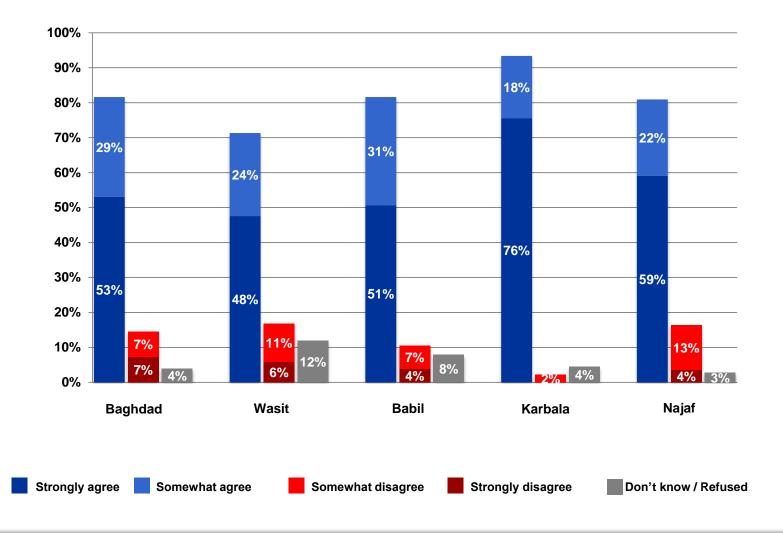


International Republican Institute (IRI) - Advancing Democracy Worldwide

How satisfied are you with the manner in which the central government has managed the money from oil revenues, would you say you are strongly satisfied, somewhat satisfied, somewhat unsatisfied or strongly unsatisfied?



Thinking about the protests that have occurred across the Arab world demanding greater democracy and government responsiveness, do you strongly agree, somewhat agree, somewhat disagree or strongly disagree with these protests?

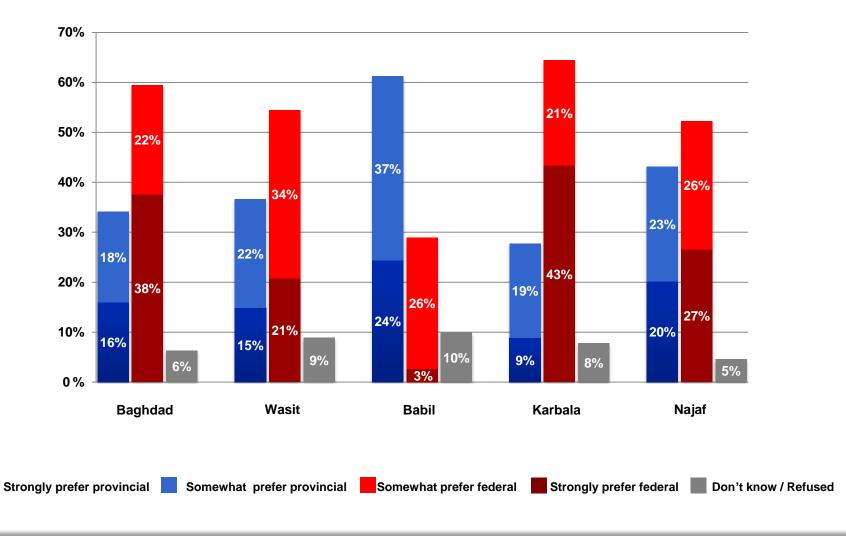


In your opinion, what should oil revenues be used for in Iraq?

(First choice)

| | Baghdad | Wasit | Babil | Karbala | Najaf | Total |
|--|---------|-------|-------|---------|-------|-------|
| Basic services such as water and electricity | 46% | 62% | 64% | 60% | 41% | 46% |
| Improve security | 23% | 16% | 11% | 25% | 31% | 23% |
| Creating jobs | 20% | 12% | 18% | 11% | 22% | 20% |
| Education | 6% | 2% | 1% | 1% | 5% | 6% |
| Health care | 4% | 2% | 1% | 0% | 1% | 4% |
| Road construction | 1% | 3% | 1% | 1% | 2% | 1% |
| Other | 1% | 2% | 1% | 1% | 0% | 1% |
| Don't know | 0% | 0% | 1% | 1% | 0% | 1% |
| Refused | 0% | 1% | 1% | 0% | 0% | 0% |

Would you prefer that the provincial councils or the federal government were stronger?



26

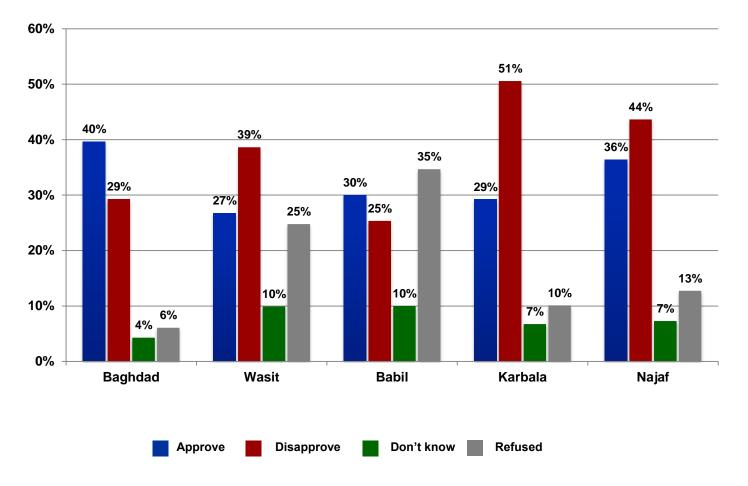
Would you prefer that the provincial councils or the federal government were stronger?

| | June 2010 | October 2010 | September 2011 |
|----------------------------|-----------|--------------|----------------|
| Strongly prefer provincial | 10% | 12% | 17% |
| Somewhat prefer provincial | 9% | 10% | 21% |
| Somewhat prefer federal | 23% | 22% | 24% |
| Strongly prefer federal | 53% | 51% | 31% |
| Don't know / Refused | 6% | 5% | 7% |

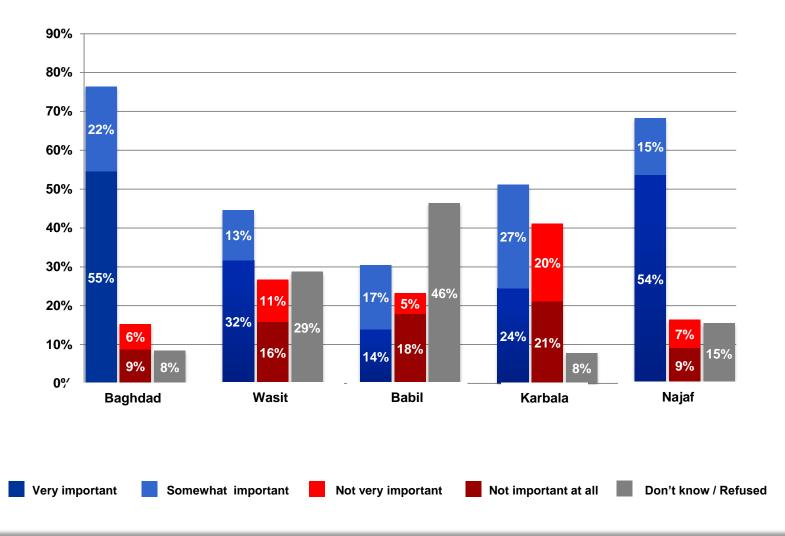
Would you prefer that the provincial councils or the federal government were stronger?

| | | Total of strongly and somewhat prefer provincial government | Total of strongly and somewhat prefer federal government | Don't know / Refused |
|---------|----------------|--|---|----------------------|
| Baghdad | June 2010 | 15% | 82% | 5% |
| | October 2010 | 16% | 79% | 5% |
| | September 2011 | 34% | 60% | 6% |
| | | | | |
| Wasit | June 2010 | 20% | 55% | 26% |
| | October 2010 | 35% | 56% | 10% |
| | September 2011 | 37% | 55% | 9% |
| | | | | |
| Babil | June 2010 | 35% | 61% | 5% |
| | October 2010 | 32% | 61% | 7% |
| | September 2011 | 61% | 29% | 10% |
| | | | | |
| Karbala | June 2010 | 17% | 83% | 0% |
| | October 2010 | 13% | 88% | 0% |
| | September 2011 | 28% | 64% | 8% |
| | | | | |
| Najaf | June 2010 | 21% | 71% | 7% |
| | October 2010 | 39% | 55% | 6% |
| | September 2011 | 43% | 53% | 5% |

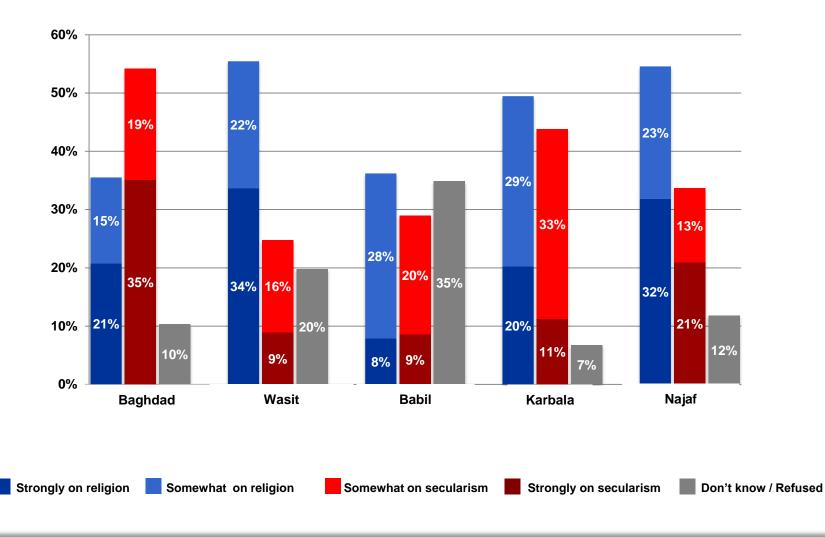
As you may already know, in a secular government, the government's decisions on public policy and laws are made without any consideration to religion. Some people refer to this as the separation of religion and state, it does not mean that the government is atheist. Considering this definition of secularism, in general would you approve or disapprove of the government of Iraq being secular?



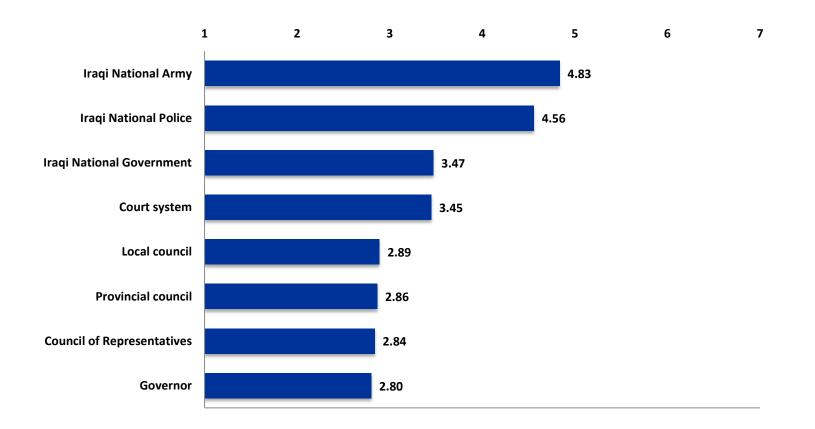
How important is it you personally that Iraq have a government that is secular or not secular?



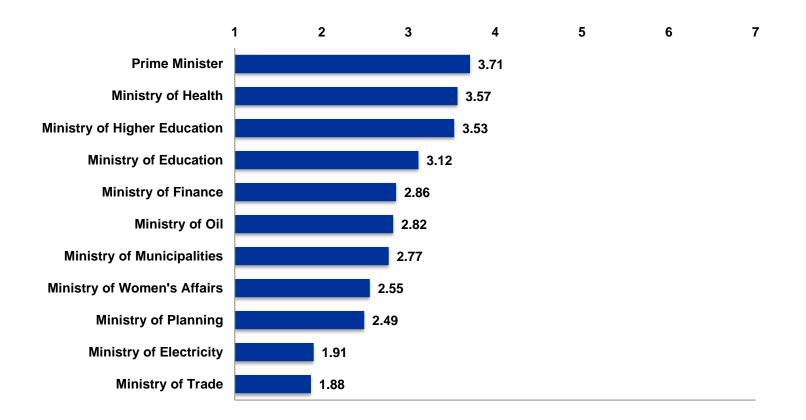
Thinking of Iraq's political life, would you prefer that politics be based on religion or on secularism?



I would like to ask you about your approval of performance for the following government entities. On a one to seven scale, with seven being the best and one being the worst, how would you rank the following government entities?



I would like to ask you about your impressions on performance of the following ministries. On a one to seven scale, with seven being the best and one being the worst, how would you rank the following ministries?



I am going to read you a list of issues. Please tell me for each one whether you it is a significant problem, somewhat of a problem, not really a problem or not a problem at all. How much of a problem is nepotism?

| | Baghdad | Wasit | Babil | Karbala | Najaf |
|-------------------------|---------|-------|-------|---------|-------|
| Significant problem | 75% | 75% | 73% | 88% | 80% |
| Somewhat of a problem | 15% | 15% | 17% | 8% | 15% |
| Not really a problem | 4% | 4% | 5% | 3% | 3% |
| Not a problem at all | 3% | 4% | 0% | 0% | 0% |
| Refused | 1% | 2% | 0% | 1% | 0% |
| Don't know | 3% | 0% | 5% | 0% | 2% |

How much of a problem is political parties placing workers in government positions?

| | Baghdad | Wasit | Babil | Karbala | Najaf |
|-------------------------|---------|-------|-------|---------|-------|
| Significant problem | 70% | 57% | 50% | 87% | 74% |
| Somewhat of a problem | 18% | 25% | 37% | 11% | 22% |
| Not really a problem | 6% | 11% | 7% | 1% | 2% |
| Not a problem at all | 4% | 6% | 1% | 0% | 2% |
| Refused | 1% | 1% | 2% | 1% | 1% |
| Don't know | 2% | 0% | 3% | 0% | 0% |

How much of a problem is a wrong person in the wrong position?

| | Baghdad | Wasit | Babil | Karbala | Najaf |
|-------------------------|---------|-------|-------|---------|-------|
| Significant problem | 79% | 82% | 78% | 90% | 73% |
| Somewhat of a problem | 11% | 10% | 13% | 9% | 24% |
| Not really a problem | 3% | 4% | 1% | 1% | 3% |
| Not a problem at all | 3% | 1% | 2% | 0% | 1% |
| Refused | 1% | 3% | 0% | 0% | 0% |
| Don't know | 3% | 0% | 5% | 0% | 0% |

How much of a problem is no accountability in government ?

| | Baghdad | Wasit | Babil | Karbala | Najaf |
|-------------------------|---------|-------|-------|---------|-------|
| Significant problem | 81% | 76% | 63% | 89% | 69% |
| Somewhat of a problem | 14% | 22% | 22% | 8% | 28% |
| Not really a problem | 2% | 1% | 5% | 1% | 1% |
| Not a problem at all | 1% | 0% | 0% | 1% | 0% |
| Refused | 0% | 1% | 3% | 1% | 1% |
| Don't know | 2% | 0% | 8% | 0% | 1% |

How much of a problem is not implementing the law?

| | Baghdad | Wasit | Babil | Karbala | Najaf |
|-------------------------|---------|-------|-------|---------|-------|
| Significant problem | 86% | 81% | 71% | 90% | 81% |
| Somewhat of a problem | 9% | 14% | 19% | 7% | 18% |
| Not really a problem | 4% | 3% | 4% | 1% | 0% |
| Not a problem at all | 1% | 0% | 1% | 1% | 0% |
| Refused | 0% | 1% | 3% | 1% | 0% |
| Don't know | 1% | 1% | 3% | 0% | 1% |

How much of a problem are bribes and kick-backs?

| | Baghdad | Wasit | Babil | Karbala | Najaf |
|-------------------------|---------|-------|-------|---------|-------|
| Significant problem | 87% | 90% | 77% | 89% | 85% |
| Somewhat of a problem | 8% | 9% | 17% | 8% | 15% |
| Not really a problem | 2% | 1% | 4% | 2% | 0% |
| Not a problem at all | 2% | 0% | 0% | 0% | 0% |
| Refused | 1% | 0% | 1% | 1% | 0% |
| Don't know | 1% | 0% | 2% | 0% | 0% |

How much of a problem is lack of an organized plan for ministries?

| | Baghdad | Wasit | Babil | Karbala | Najaf |
|-------------------------|---------|-------|-------|---------|-------|
| Significant problem | 79% | 56% | 50% | 86% | 65% |
| Somewhat of a problem | 15% | 36% | 28% | 11% | 31% |
| Not really a problem | 3% | 5% | 9% | 2% | 0% |
| Not a problem at all | 2% | 0% | 1% | 0% | 0% |
| Refused | 0% | 0% | 5% | 0% | 1% |
| Don't know | 2% | 3% | 9% | 0% | 4% |

Thinking now about members of the Iraqi parliament who represent you and your family, would you say that representatives in the Iraqi parliament are listening to the needs of the people?

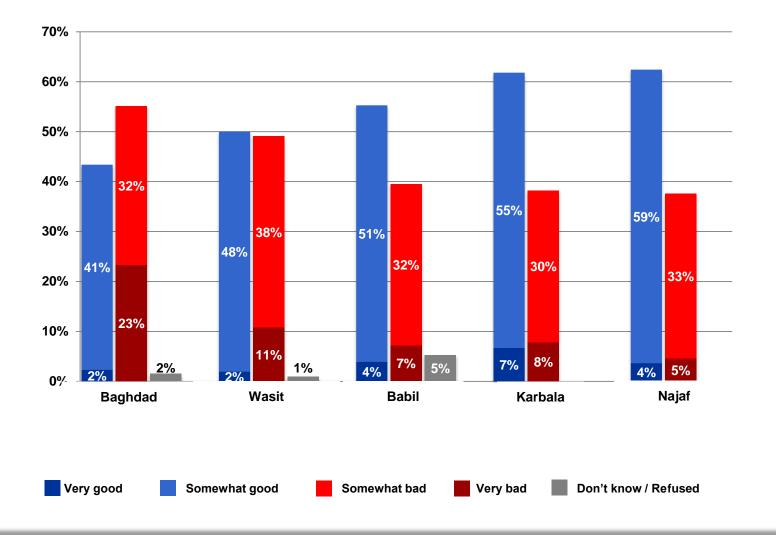
| | Baghdad | Wasit | Babil | Karbala | Najaf |
|-------------------------|---------|-------|-------|---------|-------|
| Strongly agree | 4% | 4% | 4% | 8% | 4% |
| Somewhat agree | 20% | 41% | 29% | 26% | 46% |
| Somewhat disagree | 27% | 28% | 33% | 29% | 30% |
| Strongly disagree | 47% | 26% | 30% | 36% | 21% |
| Don't know / Refused | 3% | 2% | 4% | 1% | 0% |

Provincial Issues

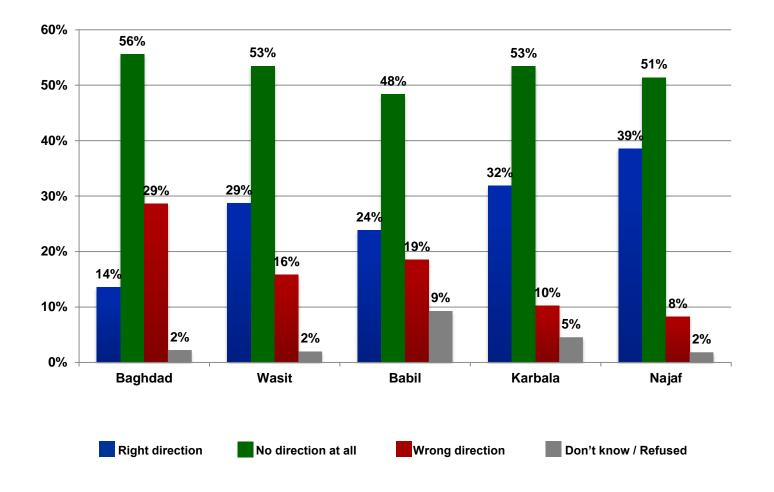




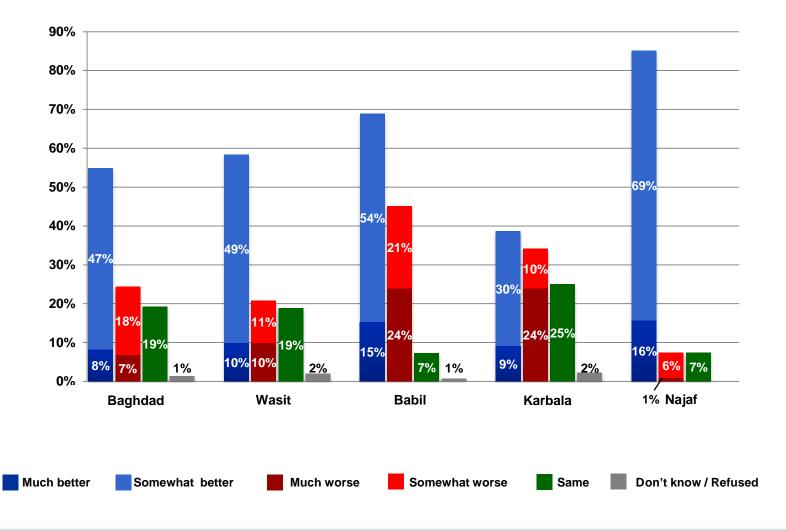
How would you describe the current economic situation in your province: Is it very good, somewhat good, somewhat bad or very bad?



Now thinking about how things are going, not for you personally, but for your province as a whole, how would you say things are going overall these days? Are they going in the right direction or the wrong direction?




Over the last year, would you say that security in your province has: Gotten much better, gotten somewhat better, gotten somewhat worse, gotten much worse or stayed the same?

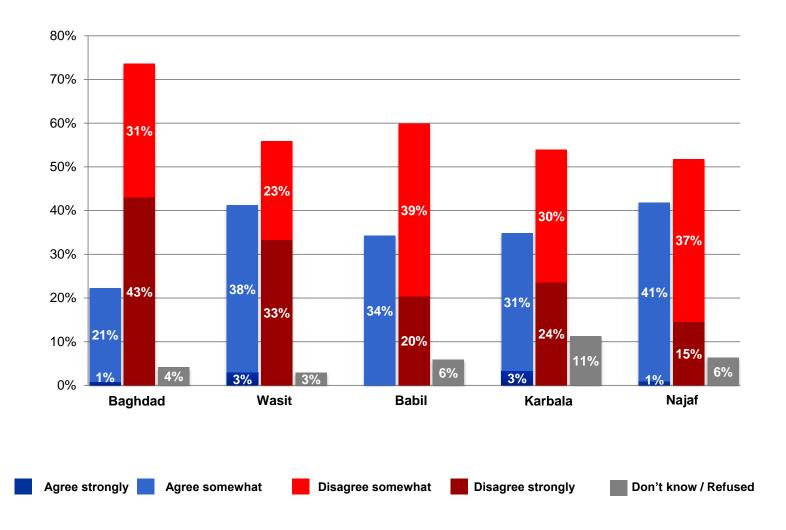


I would like to ask you about your impressions of the following people and the job they are doing as an elected official. On a one to seven scale, seven being the best and one being the worst, how would you rank the following elected officials?

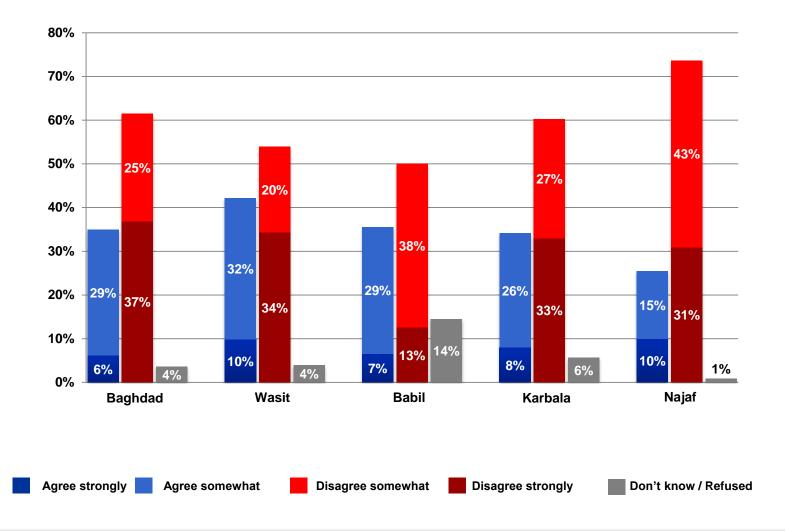
(Respondents were only asked about officials from their provinces)



Thinking now about members of your provincial council who represent you and your family, would you say that representatives in your provincial council are listening to the needs of the people?



The provincial government is making progress in ending corruption. Do you agree strongly, agree somewhat, disagree somewhat, or disagree strongly with this statement?



Not personally, but in terms of your province, what in your opinion is the single biggest problem facing it as a whole?

| | Baghdad | Wasit | Babil | Karbala | Najaf |
|--------------------------|---------|-------|-------|---------|-------|
| Electricity | 32% | 50% | 49% | 64% | 42% |
| Security | 19% | 18% | 11% | 1% | 11% |
| Government corruption | 16% | 5% | 5% | 26% | 19% |
| Unemployment | 13% | 20% | 20% | 2% | 16% |
| Living standards | 11% | 3% | 2% | 6% | 2% |
| Water system | 5% | 2% | 10% | 0% | 6% |
| Health care | 2% | 1% | 0% | 0% | 1% |
| Wages and salaries | 2% | 2% | 2% | 1% | 2% |
| Education | 1% | 0% | 1% | 0% | 1% |

Not personally, but in terms of your province, what in your opinion is the second biggest problem facing it as a whole?

| | Baghdad | Wasit | Babil | Karbala | Najaf |
|--------------------------|---------|-------|-------|---------|-------|
| Unemployment | 23% | 37% | 24% | 16% | 27% |
| Electricity | 21% | 21% | 21% | 12% | 17% |
| Security | 16% | 7% | 7% | 17% | 8% |
| Living standards | 13% | 11% | 22% | 14% | 12% |
| Government corruption | 12% | 4% | 8% | 30% | 13% |
| Education | 4% | 5% | 3% | 2% | 5% |
| Water system | 4% | 11% | 7% | 2% | 6% |
| Wages and salaries | 3% | 2% | 5% | 4% | 9% |
| Health care | 3% | 3% | 4% | 2% | 5% |

Who do you think is responsible for the current situation in your province with regards to these issues?

| | President of Iraq | Prime Minister of Iraq | Iraq parliament | Your provincial council | Your governor | Your local council | Don't know / Refused |
|--|----------------------|---------------------------|--------------------|-------------------------|------------------|-----------------------|-------------------------|
| Electricity | 6% | 56% | 22% | 8% | 3% | 2% | 3% |
| Security | 4% | 69% | 15% | 7% | 3% | 0% | 2% |
| Unemployment | 3% | 41% | 40% | 10% | 2% | 0% | 3% |
| Government corruption | 4% | 42% | 34% | 10% | 4% | 0% | 4% |
| Wages and salaries | 3% | 35% | 52% | 5% | 2% | 1% | 4% |
| Services like water, sewages, etc. | 1% | 20% | 14% | 39% | 11% | 13% | 1% |
| Education | 3% | 47% | 31% | 8% | 3% | 1% | 7% |

In your opinion, how likely is it that your provincial council will improve conditions in your area in terms of basic services?

| | Baghdad | Wasit | Babil | Karbala | Najaf |
|-------------------------|---------|-------|-------|---------|-------|
| Very likely | 9% | 21% | 16% | 9% | 19% |
| Somewhat likely | 42% | 51% | 44% | 52% | 65% |
| Not very likely | 26% | 21% | 22% | 22% | 10% |
| Not at all likely | 21% | 5% | 13% | 16% | 2% |
| Don't know / Refused | 2% | 2% | 6% | 1% | 4% |

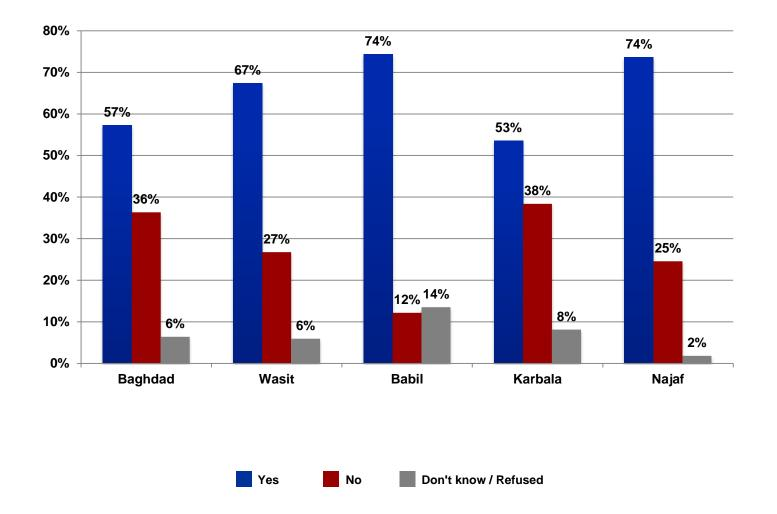
In your opinion, how likely is it that your provincial council will improve conditions in your area in terms of jobs?

| | Baghdad | Wasit | Babil | Karbala | Najaf |
|-------------------------|---------|-------|-------|---------|-------|
| Very likely | 7% | 9% | 11% | 8% | 6% |
| Somewhat likely | 25% | 32% | 25% | 33% | 22% |
| Not very likely | 32% | 36% | 31% | 36% | 46% |
| Not at all likely | 34% | 21% | 25% | 22% | 21% |
| Don't know / Refused | 3% | 2% | 7% | 1% | 5% |

In your opinion, how likely is it that your provincial council will improve conditions in your area in terms of security?

| | Baghdad | Wasit | Babil | Karbala | Najaf |
|-------------------------|---------|-------|-------|---------|-------|
| Very likely | 13% | 24% | 35% | 16% | 32% |
| Somewhat likely | 38% | 42% | 43% | 44% | 54% |
| Not very likely | 20% | 19% | 9% | 23% | 5% |
| Not at all likely | 25% | 12% | 8% | 14% | 2% |
| Don't know / Refused | 3% | 4% | 6% | 2% | 6% |

Do you agree with your provincial council handling basic services, like water, sewage, electricity, garbage collection and road maintenance, instead of the central government?



Do you somewhat agree, agree, somewhat disagree, or disagree with the following statement: The provincial council is responsive to the people's needs.

| | Baghdad | Wasit | Babil | Karbala | Najaf |
|-------------------------|---------|-------|-------|---------|-------|
| Agree | 4% | 8% | 4% | 8% | 9% |
| Somewhat agree | 22% | 40% | 34% | 37% | 37% |
| Somewhat disagree | 35% | 25% | 46% | 35% | 36% |
| Disagree | 37% | 28% | 13% | 18% | 14% |
| Don't know / Refused | 3% | 0% | 3% | 2% | 4% |

Do you somewhat agree, agree, somewhat disagree, or disagree with the following statement: The provincial council is accessible to citizens.

| | Baghdad | Wasit | Babil | Karbala | Najaf |
|-------------------------|---------|-------|-------|---------|-------|
| Agree | 5% | 26% | 6% | 11% | 9% |
| Somewhat agree | 20% | 35% | 40% | 34% | 42% |
| Somewhat disagree | 30% | 19% | 29% | 31% | 33% |
| Disagree | 38% | 19% | 12% | 21% | 14% |
| Don't know / Refused | 7% | 2% | 13% | 2% | 3% |

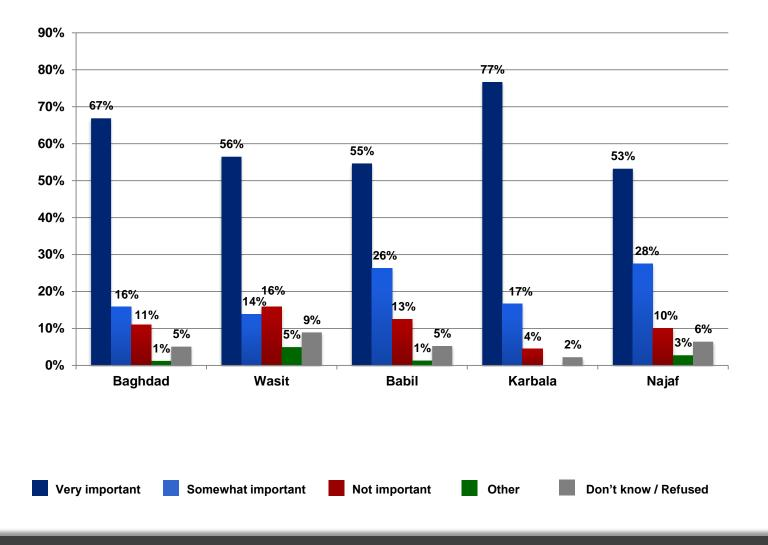
Do you somewhat agree, agree, somewhat disagree, or disagree with the following statement: The provincial council is transparent.

| | Baghdad | Wasit | Babil | Karbala | Najaf |
|-------------------------|---------|-------|-------|---------|-------|
| Agree | 2% | 13% | 4% | 10% | 7% |
| Somewhat agree | 9% | 25% | 14% | 14% | 21% |
| Somewhat disagree | 28% | 33% | 26% | 31% | 36% |
| Disagree | 47% | 29% | 19% | 41% | 21% |
| Don't know / Refused | 14% | 1% | 37% | 3% | 15% |

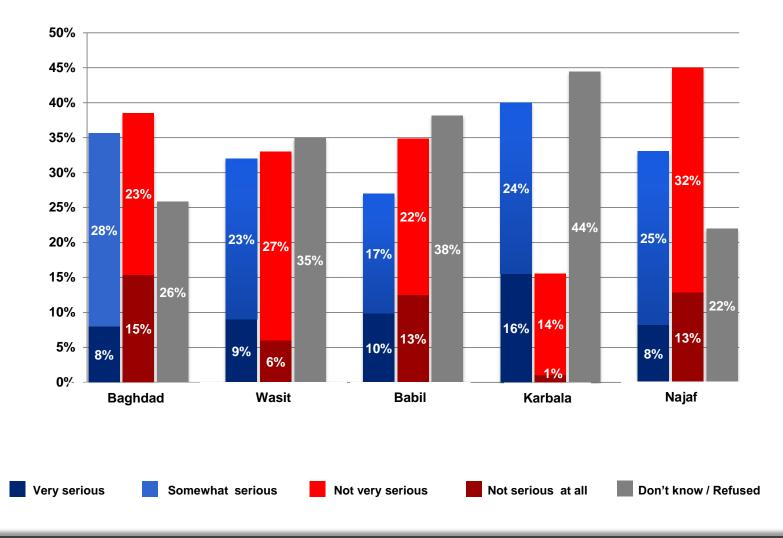
Do you somewhat agree, agree, somewhat disagree, or disagree with the following statement: The provincial council is accountable.

| | Baghdad | Wasit | Babil | Karbala | Najaf |
|-------------------------|---------|-------|-------|---------|-------|
| Agree | 7% | 19% | 13% | 10% | 14% |
| Somewhat agree | 18% | 34% | 19% | 18% | 20% |
| Somewhat disagree | 25% | 20% | 25% | 41% | 32% |
| Disagree | 38% | 24% | 12% | 26% | 23% |
| Don't know / Refused | 12% | 4% | 32% | 6% | 11% |

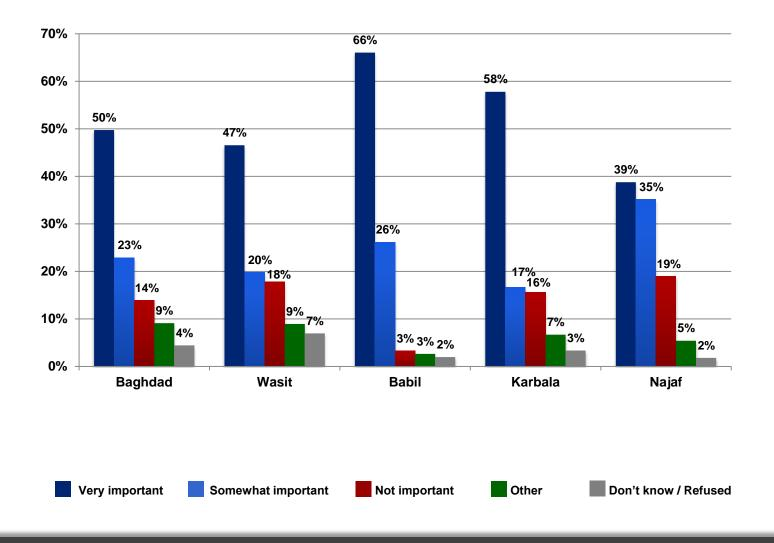
In your opinion, is it important to have a census in your province?



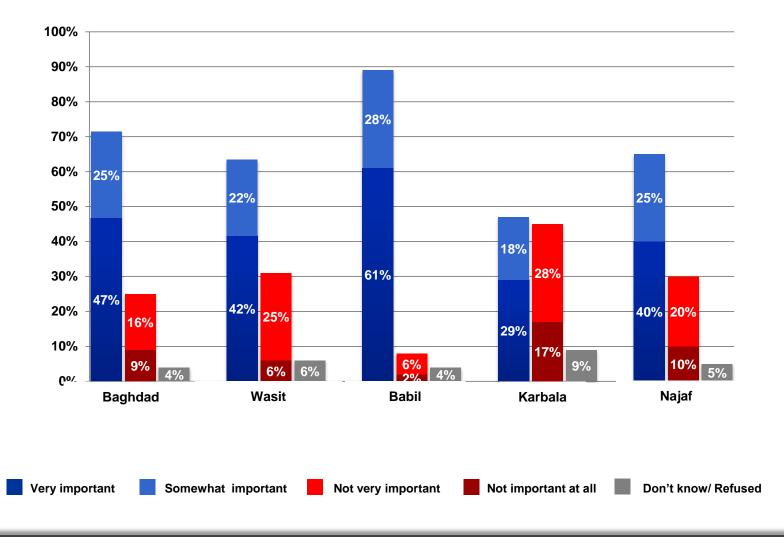
In your opinion, how serious do you think the central government is towards integrating the Sons of Iraq (AI -Sahwa) into Iraq's government institutions?



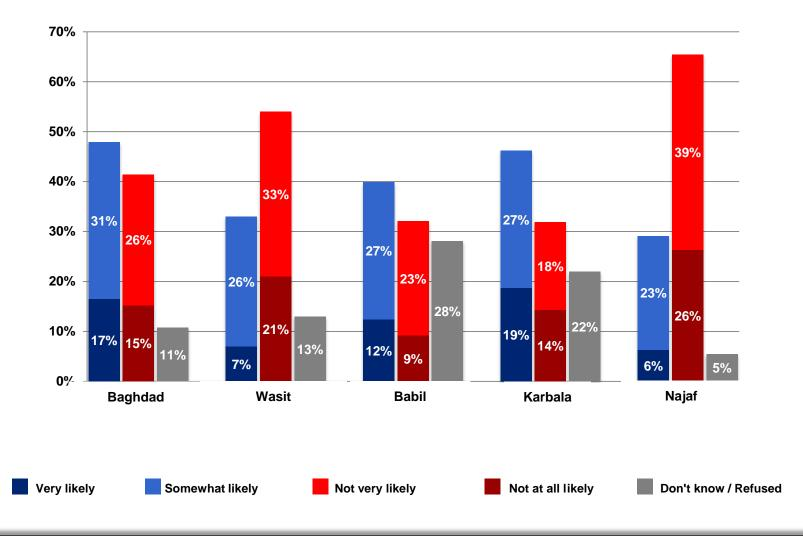
A proposal has been made to hold provincial council elections this year. Do you want provincial elections to be organized this year?



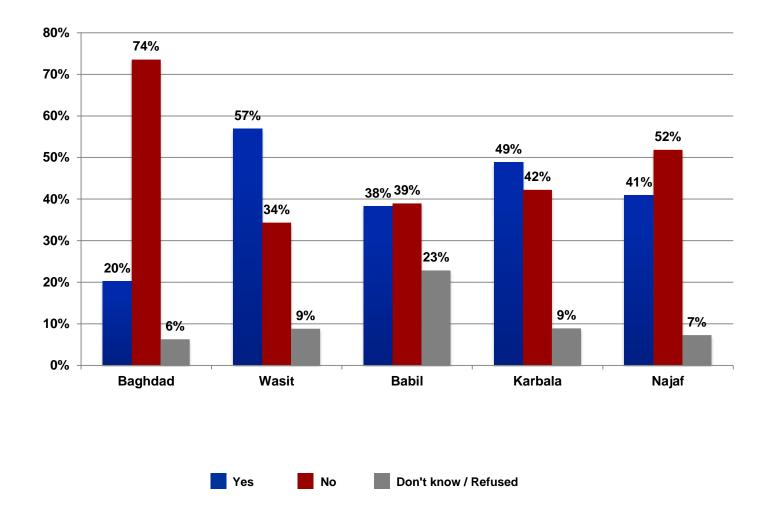
How important do you think it is that elections are held for local councils this year?



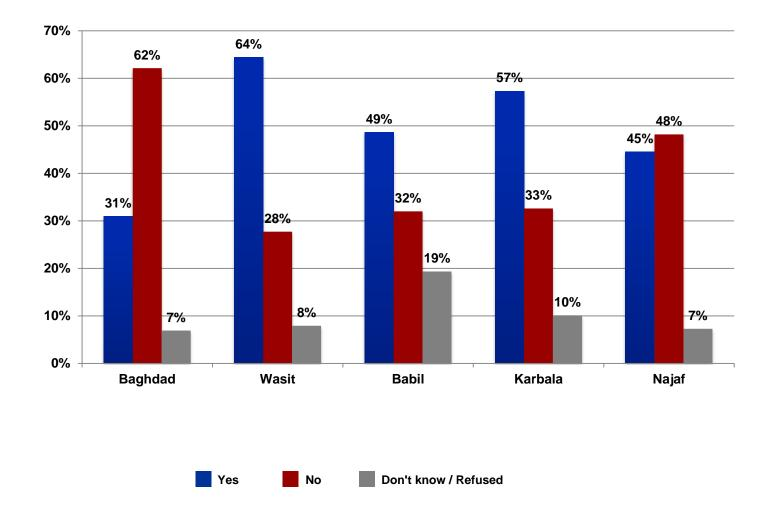
Regarding tensions between Arabs and Kurds in Ninawa, Diyala and Kirkuk, how likely do you think the situation will turn violent in the next year?



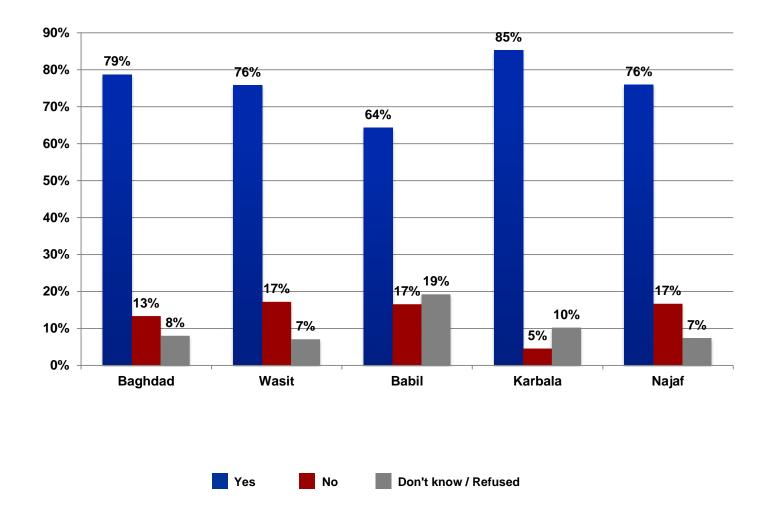
If a referendum were held regarding the status of Kirkuk and the residents of Kirkuk voted to join the Kurdish region, would you respect the results of the referendum?



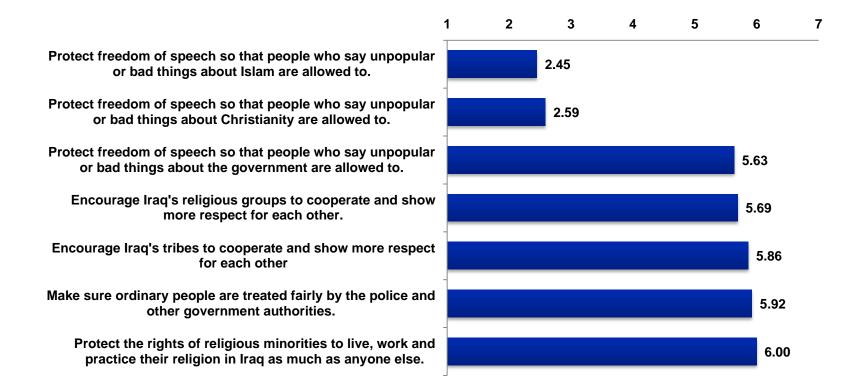
If a referendum were held regarding the status of Kirkuk and the residents of Kirkuk voted to become their own region, would you respect the results of the referendum?



If a referendum were held regarding the status of Kirkuk and the residents of Kirkuk voted for the status-quo, would you respect the results of the referendum?



On a scale from one to seven, seven being the most important and one being the least important, how important is it in your view for the government to:



Local Issues





Who is the best advocate for the people's needs?

| | The first best advocate | The second best advocate |
|-------------------------------|-------------------------|--------------------------|
| Tribes | 31% | 23% |
| Nongovernmental organizations | 31% | 13% |
| Provincial council | 10% | 14% |
| Local council | 9% | 13% |
| Governor | 3% | 8% |
| Other | 8% | 15% |
| Don't know / Refused | 8% | 14% |

If you have a problem regarding conditions in your neighborhood, where would you go first for assistance?

| | Baghdad | Wasit | Babil | Karbala | Najaf |
|------------------------------|---------|-------|-------|---------|-------|
| Local / Municipal council | 34% | 9% | 28% | 33% | 29% |
| Tribal leader | 34% | 55% | 31% | 20% | 24% |
| Provincial council | 7% | 15% | 24% | 23% | 4% |
| Member of parliament | 3% | 1% | 8% | | 5% |
| Governor | 3% | 8% | 2% | 1% | 19% |
| Other | 10% | 11% | 3% | 19% | 20% |
| Don't know / Refused | 10% | 1% | 4% | 3% | 0% |

If you have a problem regarding conditions in your neighborhood, where would you go second for assistance?

| | Baghdad | Wasit | Babil | Karbala | Najaf |
|------------------------------|---------|-------|-------|---------|-------|
| Local / Municipal council | 20% | 17% | 10% | 18% | 16% |
| Provincial council | 19% | 13% | 17% | 31% | 36% |
| Tribal leader | 14% | 20% | 17% | 7% | 17% |
| Governor | 6% | 13% | 21% | 9% | 14% |
| Member of parliament | 5% | 1% | 12% | 4% | 8% |
| Other | 19% | 31% | 11% | 17% | 7% |
| Don't know / Refused | 17% | 6% | 11% | 13% | 1% |

| Baghdad | A great deal | A fair amount | Only a little | Not at all | Refused | Don't Know |
|---------------------------|-----------------|------------------|------------------|---------------|---------|---------------|
| The Iraqi National Police | 33% | 44% | 11% | 11% | 1% | 0% |
| The Iraqi National Army | 46% | 41% | 8% | 4% | 1% | 0% |
| Sons of Iraq (Al-Sahwa) | 8% | 19% | 19% | 40% | 4% | 10% |
| Peshmerga | 2% | 3% | 8% | 63% | 4% | 20% |

| Wasit | A great deal | A fair amount | Only a little | Not at all | Refused | Don't Know |
|---------------------------|-----------------|------------------|------------------|---------------|---------|---------------|
| The Iraqi National Police | 69% | 21% | 6% | 2% | 1% | 1% |
| The Iraqi National Army | 62% | 31% | 4% | 1% | 1% | 1% |
| Sons of Iraq (Al-Sahwa) | 2% | 9% | 12% | 21% | 5% | 51% |
| Peshmerga | 2% | 3% | 7% | 29% | 5% | 54% |

| Babil | A great deal | A fair amount | Only a little | Not at all | Refused | Don't Know |
|---------------------------|-----------------|------------------|------------------|---------------|---------|---------------|
| The Iraqi National Police | 54% | 36% | 8% | 2% | 1% | 0% |
| The Iraqi National Army | 63% | 28% | 7% | 1% | 1% | 0% |
| Sons of Iraq (Al-Sahwa) | 21% | 25% | 22% | 18% | 4% | 11% |
| Peshmerga | 2% | 3% | 15% | 46% | 8% | 26% |

| Karbala | A great deal | A fair amount | Only a little | Not at all | Refused | Don't Know |
|---------------------------|-----------------|------------------|------------------|---------------|---------|---------------|
| The Iraqi National Police | 44% | 36% | 13% | 7% | 0% | 0% |
| The Iraqi National Army | 43% | 39% | 11% | 7% | 0% | 0% |
| Sons of Iraq (Al-Sahwa) | 10% | 3% | 10% | 66% | 2% | 8% |
| Peshmerga | 9% | 0% | 3% | 79% | 1% | 8% |

| Najaf | A Great Deal | A Fair Amount | Only a Little | Not at all | Refused | Don't Know |
|---------------------------|-----------------|------------------|------------------|---------------|---------|---------------|
| The Iraqi National Police | 45% | 46% | 5% | 1% | 0% | 2% |
| The Iraqi National Army | 56% | 41% | 1% | 1% | 0% | 1% |
| Sons of Iraq (Al-Sahwa) | 2% | 12% | 41% | 32% | 2% | 12% |
| Peshmerga | 3% | 1% | 12% | 68% | 1% | 15% |

In your opinion what is the single biggest issue in your province that should benefit from revenues generated by religious tourism?

(Karbala and Najaf only)

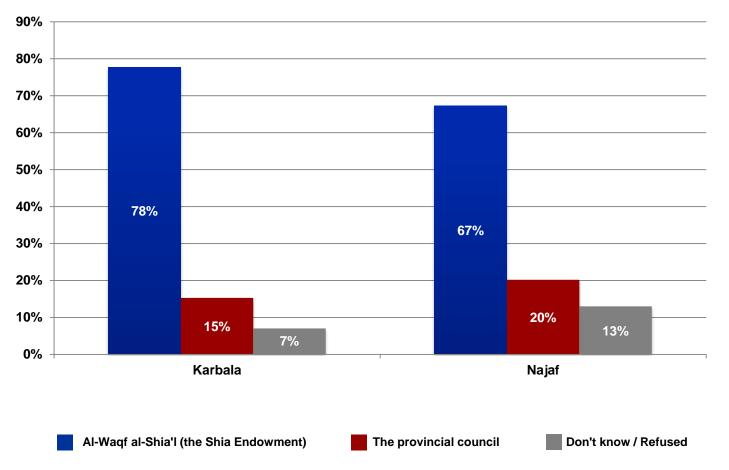
| | Basic services | Education | Healthcare | Public infrastructure | Re-investment into religious tourism |
|---------|----------------|-----------|------------|--------------------------|--|
| Karbala | 68% | 2% | 4% | 8% | 18% |
| Najaf | 70% | 6% | 7% | 6% | 10% |

In your opinion what is the second biggest issue in your province that should benefit from revenues generated by religious tourism?

(Karbala and Najaf only)

| | Basic services | Education | Healthcare | Public infrastructure | Re-investment into religious tourism |
|---------|----------------|-----------|------------|--------------------------|--|
| Karbala | 21% | 2% | 7% | 33% | 37% |
| Najaf | 16% | 11% | 16% | 24% | 32% |

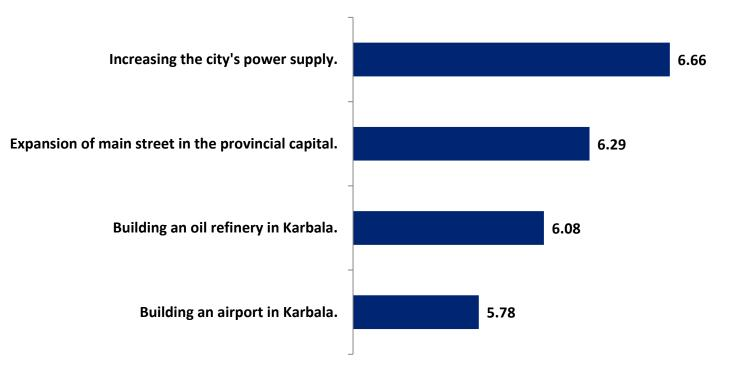
Who should decide how religious revenues are spent?



(Karbala and Najaf only)

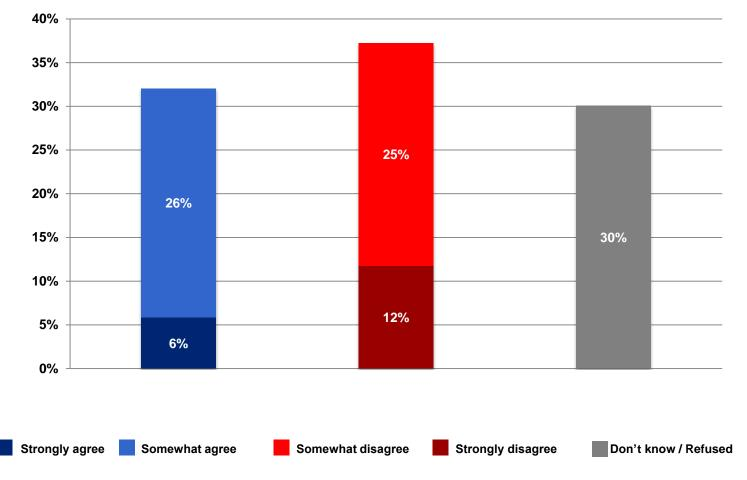
International Republican Institute (IRI) - Advancing Democracy Worldwide

On a scale from one to seven, seven being the most important and one being the least important, rank the following issues?



(Karbala only)

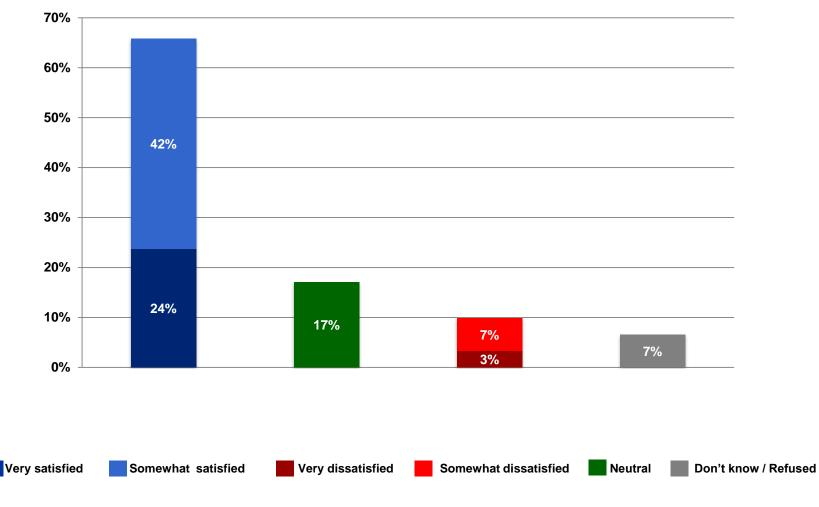
The Babil provincial council wants to fire the army commander in Babil but the Ministry of Defense in Baghdad doesn't approve of this decision. Do you strongly agree, somewhat agree, somewhat disagree or strongly disagree with the provincial council's position that this commander should be fired?



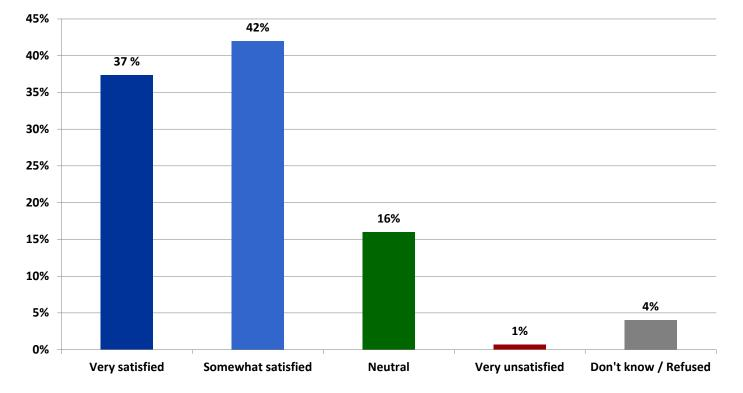
(Babil only)

How satisfied are you with the performance of the army in Babil over the past year?

(Babil only)

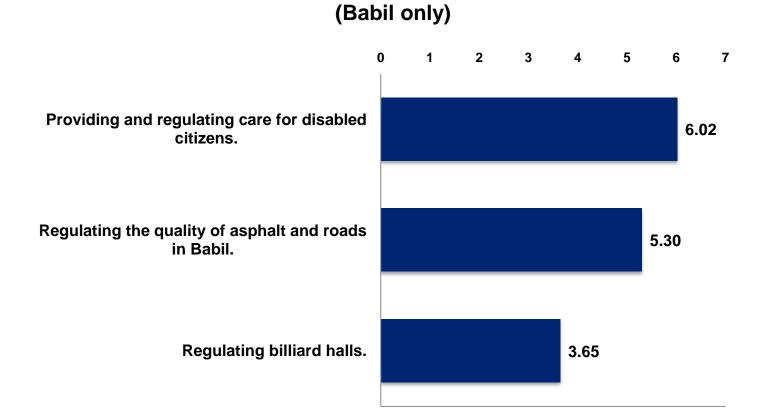


How satisfied are you with the performance of the police in Babil province over the past year?

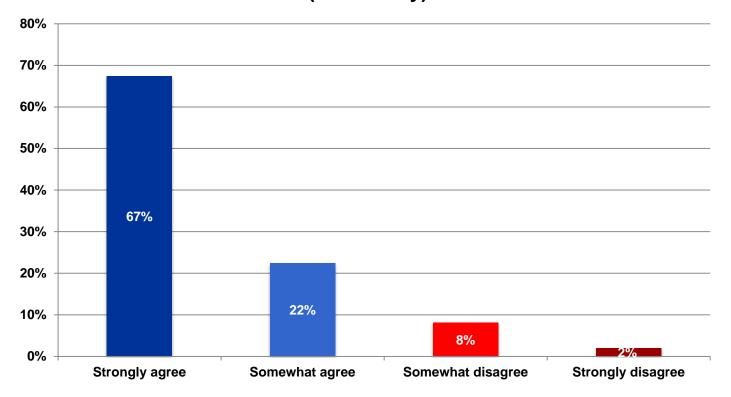


(Babil only)

On a scale from one to seven, seven being the most important and one being the least important, rank the following issues:

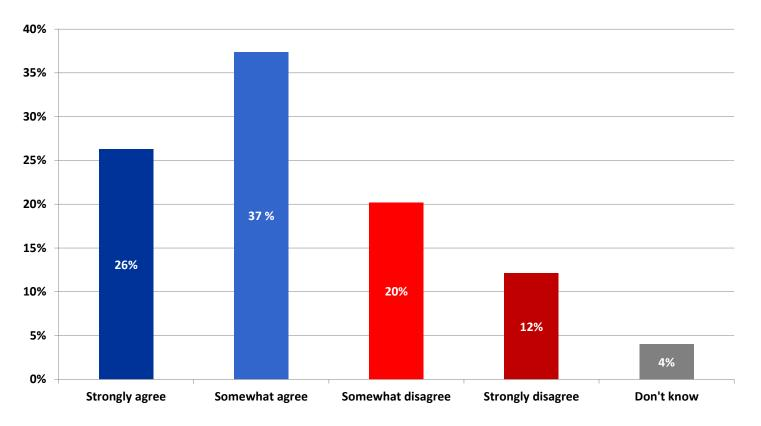


I am now going to read you a statement. Please tell me if you agree or disagree. Most of province's oil revenues for al-Ahdab oil field should be allocated for reconstruction projects in the province.



(Wasit only)

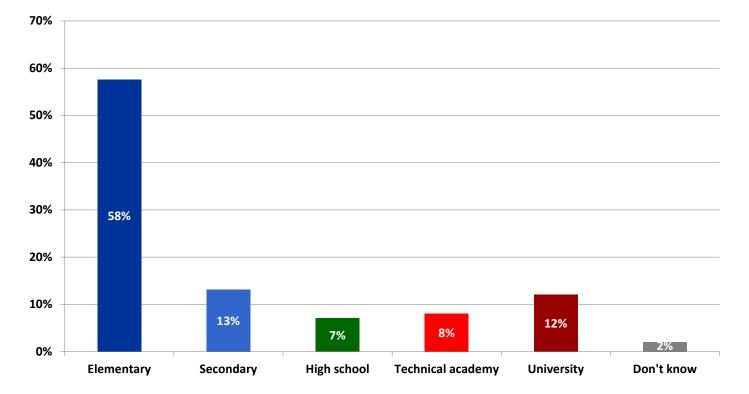
Do you agree or disagree with the following statement? The provincial council should decide how revenues from the Ahdab oil field should be spent.



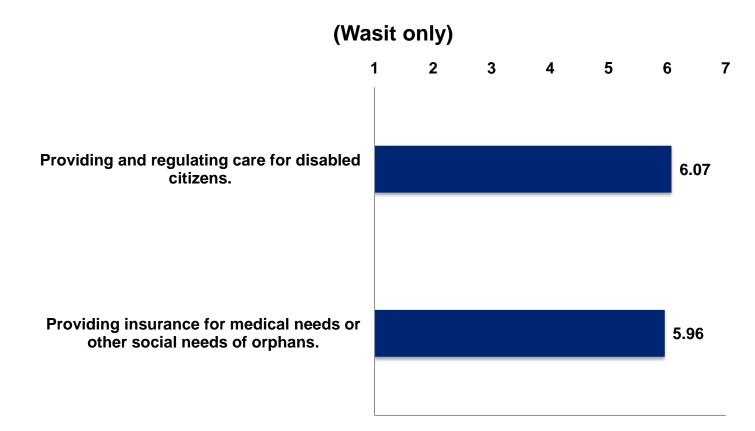
(Wasit only)

What level of the educational system is in the most need of further funding in your province?

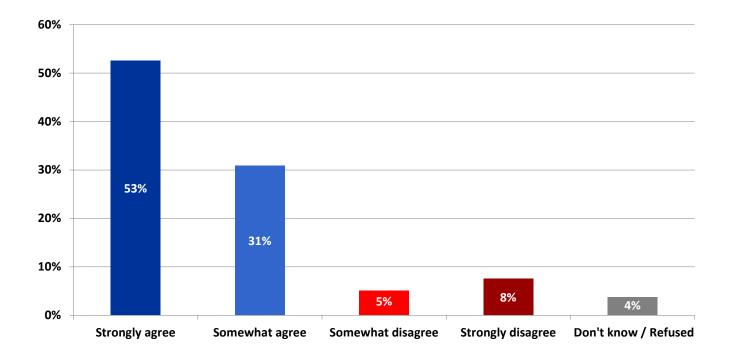
(Wasit only)



On a scale from one to seven, seven being the most important and one being the least important, rank the following issues:



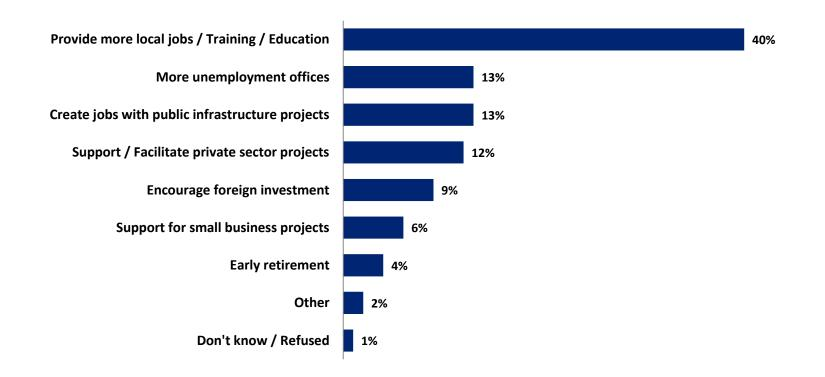
Thinking about the protests that have occurred in the capital demanding greater government responsiveness, do you strongly agree, somewhat agree, somewhat disagree or strongly disagree with these protests?



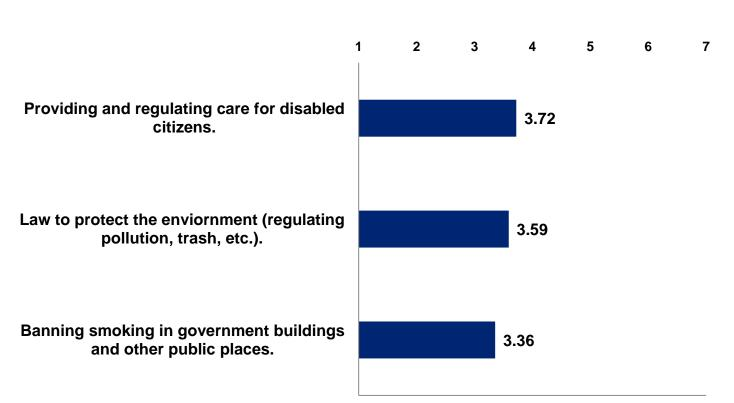
(Baghdad only)

What practical advice would you give to the government about the single best way to combat unemployment in Baghdad?

(Baghdad only)



On a scale from one to seven, seven being the most important and one being the least important, rank the following issues:



(Baghdad only)

Media





Where are you most likely to get your local news and information?

| | Baghdad | Wasit | Babil | Karbala | Najaf |
|-------------------------------|---------|-------|-------|---------|-------|
| Newspaper | 2% | 5% | 4% | 2% | 0% |
| Radio | 2% | 8% | 10% | 2% | 5% |
| Television | 64% | 85% | 86% | 94% | 92% |
| Internet | 8% | 2% | 1% | 0% | 4% |
| SMS | 0% | 0% | 0% | 0% | 0% |
| Rumors at public places | 0% | 0% | 0% | 0% | 0% |
| Don't know | 1% | 0% | 0% | 0% | 0% |

What is the name of your favorite newspaper?

| | Baghdad | Wasit | Babil | Karbala | Najaf |
|--------------------------|---------|-------|-------|---------|------------|
| Al-Sabah | 28% | 16% | 23% | 36% | 18% |
| Al-Zaman | 6% | 4% | 7% | 6% | 3% |
| Al-Sharq al-Awsat | 2% | 2% | 2% | 1% | 5% |
| Almashriq | 5% | 1% | 1% | 1% | 1% |
| Al-Bayina Al-Jadeeda | 2% | 4% | 0% | 1% | 0% |
| Al-Sabah Al-Jadeed | 2% | 4% | 1% | 10% | 0% |
| Al-Mada | 3% | 0% | 1% | 0% | 3% |
| Al-Dustur | 1% | 6% | 1% | 0% | 2% |
| Bablyon | 0% | 0% | 11% | 1% | 0% |
| Majlis Muhafathat Wassit | 0% | 0% | 0% | 9% | 0% |
| Other | 4% | 10% | 5% | 3% | 6% |
| Refused | 6% | 13% | 5% | 5% | 4% |
| Don't Know | 38% | 33% | 38% | 25% | 56% |

What is the name of your favorite radio station?

| | Baghdad | Wasit | Babil | Karbala | Najaf |
|--------------------|---------|-------|-------|---------|-------|
| Radio Sawa | 14% | 13% | 19% | 22% | 11% |
| Radio Dijla | 12% | 0% | 3% | 1% | 1% |
| Baghdad | 4% | 3% | 2% | 5% | 3% |
| Nahrain | 0% | 12% | 1% | 0% | 2% |
| Al-Ghadeer | 1% | 0% | 1% | 1% | 12% |
| Al-Najaf Al-Ashraf | 1% | 1% | 0% | 6% | 15% |
| Al-Ma'arif | 2% | 0% | 0% | 13% | 15% |
| Gomhoreyat Al-Iraq | 5% | 12% | 6% | 2% | 6% |
| Radio Hilla | 0% | 3% | 34% | 1% | 0% |
| Radio Karbala | 1% | 3% | 0% | 13% | 0% |
| Other | 6% | 12% | 3% | 5% | 2% |
| Refused | 3% | 5% | 7% | 2% | 15% |
| Don't Know | 29% | 26% | 15% | 18% | 13% |

What is the name of your favorite television station?

| | Baghdad | Wasit | Babil | Karbala | Najaf |
|---------------|---------|-------|-------|---------|-------|
| Al-Baghdadiya | 5% | 11% | 7% | 5% | 4% |
| Al-Fourat | 5% | 5% | 7% | 8% | 8% |
| Al-Ghadeer | 1% | 0% | 2% | 5% | 3% |
| Al-Arabiya | 3% | 0% | 3% | 22% | 6% |
| Al Iraqia | 22% | 20% | 21% | 25% | 10% |
| Al Sharqiya | 22% | 12% | 16% | 7% | 8% |
| Al Sumarria | 5% | 10% | 3% | 2% | 8% |
| Al Baghdadia | 4% | 6% | 1% | 3% | 3% |
| Al-Hurra Iraq | 3% | 5% | 5% | 2% | 8% |
| Al-Anwar | 7% | 10% | 1% | 8% | 6% |
| Other | 8% | 7% | 3% | 2% | 1% |
| Refused | 1% | 3% | 4% | 0% | 17% |
| Don't know | 2% | 0% | 6% | 0% | 0% |

Where do you access the Internet most often?

| | Baghdad | Wasit | Babil | Karbala | Najaf |
|--------------|---------|-------|-------|---------|-------|
| Home | 34% | 10% | 15% | 10% | 26% |
| Work | 7% | 6% | 7% | 12% | 9% |
| School | 0% | 0% | 3% | 0% | 1% |
| Mobile phone | 7% | 9% | 3% | 6% | 3% |
| Other | 4% | 21% | 7% | 17% | 9% |
| Refused | 4% | 12% | 6% | 20% | 1% |
| Don't know | 43% | 43% | 59% | 35% | 51% |



International Republican Institute 1225 Eye Street N.W. Washington, DC 20005 www.iri.org



Pechter Polls 66 Witherspoon Street #405 Princeton, NJ 08542 www.pechterpolls.com